A STORED PROGRAM 2ND ORDER/3-LAYER COMPLEX CELL CNN-UM

Cs. Rekeczky⁺, T. Serrano-Gotarredona^{*}, T. Roska⁺, and Á. Rodríguez-Vázquez^{*}

⁺Analogical and Neural Computing Laboratory, Computer and Automation Institute, Hungarian Academy of Sciences, H-1111 Budapest, Kende u. 13-17, Hungary

^{*}Instituto de Microelectrónica de Sevilla, Centro de Nacional de Microeletrónica, Ed. Cica, Avda. Reina Mercedes s/n. Sevilla 41012, Spain

ABSTRACT: A stored program 2nd order/3-layer complex cell Cellular Neural Network Universal Machine (CNN-UM) architecture is introduced. We discuss a number of phenomena that can be generated in this system by a single CNN transient. In particular, it is pointed out that by a proper combination of two dynamic layers some operations can be easily implemented that would require an approximation or iterative algorithmic solution relying on a first order CNN system. Thus, during these experiments, in a 2nd order/3-layer CNN new multi-layer templates have been identified as efficient basic building blocks for various application motivated analogic algorithms.

Introduction

In recent years, design and theoretical analysis of CNNs based on second order cells (or two-layer first order systems) have been discussed and motivated by number of researchers (e.g. [5]-[9]). In particular, auto-wave and spiral-wave phenomena to generate and control artificial locomotion [7]-[8], implementation of 2D spatio-temporal Gabor-type filters for motion analysis [5]-[6], and log-domain synthesis of reaction-diffusion CNNs for wave generation and pattern formation [9] have been thoroughly discussed.

generation and pattern formation [9] have been thoroughly discussed. In this paper, a 2nd order/3-layer Cellular Neural Network ([1]-[4]) Universal Machine ([3]) architecture will be introduced and briefly discussed along with a broad set of phenomena that can be generated relying on this system.

The architecture

Following a successful line of design and fabrication of CNN-UM chips [16]-[18] we propose an extension of these prototypes to a 2^{nd} order/3-layer CNN-UM architecture as given in Fig. 1. We have replaced the first order base cell in [18] by a second order complex cell (mutually coupled first order cells) and introduced a built-in arithmetics. This makes it possible that besides the output of both first order cells (creating two dynamic layers) the spatio-temporal combination of these outputs (a static third layer) is also directly accessible for further processing. The number of programmable synapses is in the order of the previous design [18] and the complexity of the on-chip global programming unit is unchanged. Local analog memories (4) and logical memories (4) are shared and directly accessible for the two layers.

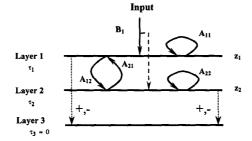


Figure 1 The core architecture of the 2nd order/ 3-layer CNN-UM

Specification: - L1 and L2 consist of first order RC cells /full-range model/

- L1 and L2 have adjustable time constants: double time-scale property ($\tau_1/\tau_2 = 0.1+10$), [20]
- the output characteristic for L1 and L2 is piecewise linear sigmoid-type
- all templates contain linear synapses
- neighborhood radii: r = 0: B1, A12, and A21; r=1: A11 and A22.

0-7803-6344-2/00/\$10.00 ©2000 IEEE

213

- max. number of synapses is 13 or 21 on a 4-connected or 8-connected layers, respectively (1+5+2+5=13; 1+9+2+9=21).

- L1 and L2 can be initialized separately
- L1 and L2 have a switchable input through B_1
- the boundary condition can be constant or zero flux

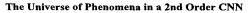
- L3 is directly connected to L1 and L2 (the signal sign is reversible)

System equations (f is sigmoid-type pwl function; f_a is the built-in arithmetics):

$$\begin{split} C_{1}\dot{x}_{1,ij} &= -x_{1,ij} \mid /R_{1} + \sum_{k \in N_{1}} A_{11,kl} y_{1,kl} + a_{21} y_{2,ij} + b_{0} u_{ij} + z_{1} , \qquad y_{1,ij} = f(x_{1,ij}) \\ C_{2}\dot{x}_{2,ij} &= -x_{2,ij} \mid /R_{2} + \sum_{k \in N_{1}} A_{22,kl} y_{2,kl} + a_{12} y_{1,ij} + z_{2} , \qquad y_{2,ij} = f(x_{2,ij}) \\ x_{3,ij} &= f_{a}(x_{1,ij}, x_{2,ij}) \\ \tau_{1} &= R_{1}C_{1} , \qquad \tau_{2} = R_{2}C_{2}, 1 \le i \le M , \qquad 1 \le j \le M , 0 \le |u_{ij}| \le 1 \\ Chua - Yang: 0 \le |x_{ij}(0)| \le 1, \qquad Full - range: 0 \le |x_{ij}(t \ge 0)| \le 1, \end{split}$$

Template format (with all tunable parameters):

Relying on the above described architecture we have reproduced the basic wave phenomena (travellingwaves, auto-waves and spiral-waves) as a spatio-temporal interaction of trigger-waves, the simplest wave that can be generated in a first order system. Similarly, new pattern formation effects have been derived as the result of the interaction of patterns generated by two first order systems. It has also been shown, that combining trigger-waves, diffusion and pattern formation effects a number of useful image processing operations can be defined based on this system including edge enhancement, pattern formation, active contour detection, wave metric, edge and skeleton detection. Combination of these operations within the framework of the CNN prototyping system (CCPS, [19]) makes it possible to build and test novel analogic algorithms designed for specific applications.



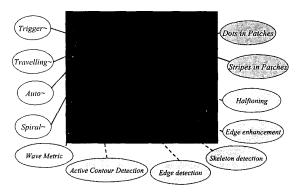


Figure 2 The universe of phenomena that have been studied in the 2nd order CNN system.


In the sequel, these phenomena will be briefly described and illustrated showing output snapshots of our 2^{nd} order/3-layer experimental CNN-UM system. All these phenomena are generated with a single CNN transient (thus called a spatio-temporal flow, see Fig. 2) by a proper combination of single-layer spatio-temporal dynamics. Remark: in the following experiments we focus on the 2^{nd} order sub-system, thus the 3^{rd} layer will be omitted.

214

Wave phenomena

These experiments combine two trigger-waves travelling at different speeds (snapshots are shown from the output of the first layer).

Trigger-waves - binary waves changing only along the boundary of the wave front; colliding fronts are merging.





Auto-waves - travelling impulses that are continuously generated from the source location; colliding fronts annihilate.



Spiral-waves - spiral-shaped travelling impulses that are continuously generated; colliding fronts annihilate



Pattern Formation

These experiments combine high-pass, low-pass and band-pass type instability to generate a stable pattern [10]-[11] (the stable output of the second layer is shown for two different parameter settings).





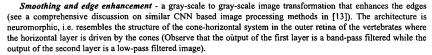
215

Image Processing

The 2^{nd} order sub-system makes it also possible to synthesize useful image processing operations by combining trigger-waves, diffusion and various filtering effects.

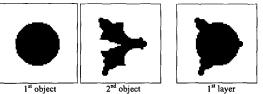
Halftoning - a gray-scale to binary image transformation that preserves the main features of the original image [12] (Observe that both layer outputs are halftoned images).





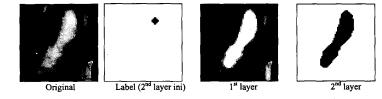


Wave metric - a trigger-wave based method to measure the difference between objects [15] (Post processing: maximum detection on the output of the 2^{nd} layer).






Active Contour Detection - a combined diffusion and trigger-wave based method for identifying the contour of a labeled region [14] (Post processing: edge detection on the output of the 2^{nd} layer).



Edge and Skeleton Detection - morphological detection based on trigger-waves combined with high-pass effects (Remark: the edge and the skeleton is obtained for different parameter settings).

216



Summary

We have introduced and briefly discussed a 2nd order/ 3-layer CNN-UM architecture. It has been shown that a broad class of phenomena can be reproduced within the framework of this system. This motivates the synthesis of novel analogic CNN algorithms that can fully exploit the capabilities of this multi-layer CNN with stored programmibility. Details and chip design issues will be reported in forthcoming papers.

References

- [1] L. O. Chua and L. Yang, "Cellular Neural Networks: Theory and Applications", IEEE Trans. on Circuits and Systems, Vol. 35, pp. 1257-1290, Oct. 1988.
- [2] L. O. Chua, and T. Roska, "The CNN Paradigm", IEEE Trans. on Circuits and Systems, Vol. 40, pp.147-156, March 1993.
- [3] T. Roska and L. O. Chua, "The CNN Universal Machine", IEEE Trans. on Circuits and Systems, Vol. 40, pp. 163-173, March 1993.
- [4] F. S. Werblin, T. Roska, and L. O. Chua, "The Analogic CNN Universal Machine as a Bionic Eye", International Journal of Circuit Theory and Applications, Vol. 23, pp. 541-569, 1995.
- B. E. Shi, "2D Steerable and Scalable Cortical Filters", in Proc. of the 7th International Conference on Microelectronics for [5] Neural, Fuzzy and Bio-inspired Systems, pp. 232-239, Granada, Spain, 19999.
- B. E. Shi, "Gabor-type Filtering in Space and Time with Cellular Neural Networks", IEEE Trans. on Circuits and Systems, [6] Vol. 45, pp. 121-132, 1998.
- [7] P. Arena, S. Baglio, L. Fortuna, and G. Manganaro, "Self-Organization in a Two Layer CNN", IEEE Trans. on Circuits and Systems, Vol. 45, No. 2, pp. 157-162, 1998.
 [8] P. Arena, L. Fortuna, M. Branciforte, "Reaction-diffusion CNN Algorithms to Generate Artificial Locomotion", *IEEE*
- F. Afella, L. Folula, M. Biahlore, Naskon Charles, Comparing to Complex Dynamics and Complex Dynamics Reaction-diffusion CNNs", to T. Serrano-Gotarredona and A. Rodriguez-Vázquez, "Implementation of Complex Dynamics Reaction-diffusion CNNs", to
- [9] appear in Journal of VLSI Signal Processing, 1999.
- [10] P. Thiran, K. R. Crounse, L. O. Chua, and M. Hasler, "Pattern Formation Properties of Autonomous Cellular Neural Networks", IEEE Trans. on Circuits and Systems, Vol. 42, pp. 757-774, 1995.
- [11] K. R. Crounse, L. O. Chua, P. Thiran, and G. Setti, "Characterization and Dynamics of Pattern Formation in Cellular Neural Networks", International Journal of Bifurcation and Chaos, Vol. 6, pp. 1703-1724, 1996. [12] K. R. Crounse, T. Roska and L. O. Chua, "Image Halftoning with Cellular Neural Networks", IEEE Trans. on Circuits and
- Systems, Vol. 40, pp. 267-283, 1993.
- [13] K. R. Crounse and L. O. Chua, "Methods for Image Processing and Pattern Formation in Cellular Neural Networks", IEEE Trans. on Circuits and Systems, Vol. 42, No. 10, pp. 583-601, 1995. [14] Cs. Rekeczky and L. O. Chua, "Computing with Front Propagation: Active Contour and Skeleton Models in Continuous-
- [14] G. Rokoczky and E. Olla, Conta, Contact and A. Roka, "A Nonlinear Wave Metric and its CNN Implementation for Object Classification", *Journal of VLSI Signal Processing Systems*, Vol. 23, No. 2/3, pp. 373-402, November-December 1999.
 [15] I. Szatmári, Cs. Rekeczky, and T. Roska, "A Nonlinear Wave Metric and its CNN Implementation for Object Classification", *Journal of VLSI Signal Processing Systems*, Vol. 23, No. 2/3, pp. 437-448, November-December 1999.
 [16] S. Espejo, R. Carmona, R. Domingúez-Castro, and A. Rodriguez-Vázquez, "CNN Universal Chip in CMOS Technology",
- International Journal of Circuit Theory and Applications, Vol. 24, pp. 93-111, 1996.
- [17] R. Dominguez-Castro, S. Espejo, A. Rodriguez-Vazquez, R. Carmona, P. Földesy, Á. Zarándy, P. Szolgay, T. Szirányi, and T. Roska, "A 0.8 µm CMOS 2-D Programmable Mixed-Signal Focal-Plane Array Processor with On-Chip Binary Imaging and Instructions Storage", *IEEE J. Solid State Circuits*, pp. 103-1026, July, 1997. [18] S. Espejo, R. Domínguez-Castro, G. Liñán, Á. Rodríguez-Vázquez, "A 64×64 CNN Universal Chip with Analog and
- Digital I/O", in Proc. of 5th Int. Conf. on Electronics, Circuits and Systems ICECS'98, pp. 203-206, Lisbon, September 1998
- [19] T. Roska, P. Szolgay, A. Zarándy, P. Venetiáner, A. Radványi, and T. Szirányi, "On a CNN Chip-Prototyping System", in Proceedings of 3rd International Workshop on Cellular Neural Networks and Their Applications CNNA'94, pp. 375-381, Rome, 1994.
- [20] T. Kozek and T. Roska, "A double time-scale CNN for solving 2-D Navier-Stokes equations", International Journal of Circuit Theory and Applications, Special Issue on CNN II: Part I, Vol. 24, pp. 49-56, 1996.