



Review Residential Energy Consumption-A Computational Bibliometric Analysis

Daniela I. Quintana ^{1,*} and José M. Cansino ^{2,3}

- ¹ Facultad de Arquitectura, Construcción y Medio Ambiente, Universidad Autónoma de Chile, Avda. Alemania 01090, Temuco 4810101, Chile
- ² Department of Economic Analysis and Political Economy, Facultad de Ciencias Económicas y Empresariales, Universidad de Sevilla, Avda. Ramón y Cajal 1, 41018 Seville, Spain; jmcansino@us.es
- ³ Facultad de Administración y Negocios, Universidad Autónoma de Chile, Pedro de Valdivia 425, Providencia 7500912, Chile
- * Correspondence: daniela.quintana@uautonoma.cl

Abstract: This paper conducted a systematic literature review (SLR) of peer-review documents focused on residential energy consumption. The main finding of this SLR derived from its computational implementation, filling a gap in the available literature. The paper had two main objectives: (i) the SLR itself; and (ii) to systematically identify the main policy measures oriented at reducing energy consumption recommended by the available literature and its related greenhouses gas emissions. A significant lack of a connection between scientific fields was identified. The fields of energy, engineering and environmental science are those that have addressed these topics the most. The sub-field with the largest presence is energy, with 29.5%, followed by engineering (23.9%) and the environment (21.3%). It is recommended that this gap be bridged because many of the main political measures in force to reduce residential energy consumption come from economics and need to be explored from a social science perspective to choose those measures that are more cost-effective.

Keywords: energy consumption; energy efficiency; residential building; greenhouse gases; energy utilization

1. Introduction

In 2021, residential energy consumption accounted for 30% of global energy consumption and 27% of the energy sector's total greenhouse gas (GHG) emissions (International Energy Agency (IEA), 2022) [1]. Its global relevance has given rise to emerging scientific literature aimed at reducing both energy consumption requirements and the GHG emissions associated with such consumption. This literature has been produced in different scientific fields that address issues such as energy consumption itself, the optimal characteristics of buildings, improvements in their energy efficiency, the type of materials used in their construction, the fuels used for heating purposes, and indoor comfort standards.

Taking the beginning of the 21st century and the scientific paper database Scopus as a starting point, 2936 peer-reviewed papers published on energy consumption and GHG emissions in the residential sector were identified. The majority of the papers were published after 2014. To be more precise, the average number of annual publications as of 2014 is 146.8 (Figure 1).

Computational bibliometric analyses enable the identification of common areas in which researchers from different scientific fields work on the same topic. These analyses provide a comprehensive view of the developments aimed at reducing residential energy consumption. To the best of our knowledge, there is a gap in the literature on this type of bibliometric analysis.

The objective of this article is twofold. On the one hand, to fill the gap in the literature by conducting a systematic review of peer-reviewed papers published between 2000 and 2021. To do this, a novel computational bibliometric analysis of the literature related to



Citation: Quintana, D.I.; Cansino, J.M. Residential Energy Consumption-A Computational Bibliometric Analysis. *Buildings* **2023**, *13*, 1525. https://doi.org/10.3390/ buildings13061525

Academic Editor: Antonio Caggiano

Received: 24 May 2023 Revised: 1 June 2023 Accepted: 4 June 2023 Published: 13 June 2023



Copyright: © 2023 by the authors. Licensee MDPI, Basel, Switzerland. This article is an open access article distributed under the terms and conditions of the Creative Commons Attribution (CC BY) license (https:// creativecommons.org/licenses/by/ 4.0/). both topics (energy consumption and the residential sector) was conducted. This analysis was performed using bibliometric software and a rich database, analysing peer-reviewed scientific papers included in the Scopus, Web of Science (WOS), SciELO and Google Scholar databases. The second objective of this article is to present the most widely used policy measures aimed at reducing residential energy consumption derived from an SLR conducted in an orderly and systematic manner. Only scientific papers published in English were considered for the review.

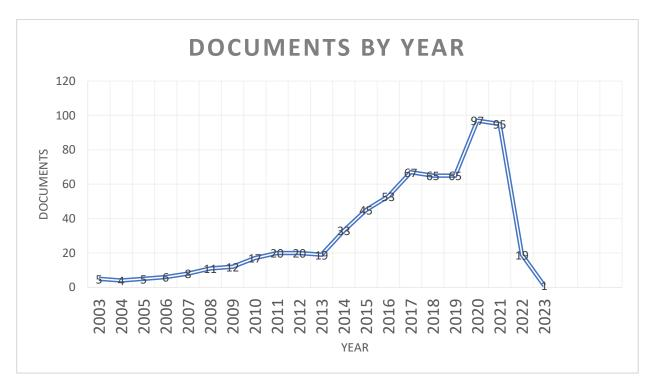


Figure 1. Number of documents published by year. Source: Own elaboration based on Scopus.

The structure of this paper is as follows: Following the Introduction, Section 2 outlines the methodology used. Section 3 describes the most relevant results. Lastly, Section 4 summarises the main conclusions, proposes further research and recognises some limitations.

2. Methodology

There are important reasons for conducting a scientific review of the literature on the determinants of energy consumption and the GHG emissions associated with said consumption in the residential sector. The first objective of this paper is to conduct a computational literature review. Following the review, it will be possible to answer the following questions:

- 1. How many peer-reviewed scientific papers on energy consumption and GHG emissions in the residential sector have been published, and in which countries have the main contributions been made? Which are the main journals and scientific disciplines that have taken an interest in the topic, and what are the connections between the topics and the scientific fields?
- 2. Based on the literature identified, what are the main recommended measures aimed at reducing residential energy consumption?

The answer to the latter will enable us to achieve the second objective of this paper.

Based on the above questions, a systematic literature review (SLR) is used as the methodological approach following pioneering recommendations [2–4]. The literature review is carried out by means of a computational bibliometric analysis structured in three steps: (1) justification of the interest in the scientific topic to be investigated; (2) selection of

peer-reviewed scientific papers on the topic of interest published between 2000 and 2021; and (3) identification of the main measures adopted to reduce energy consumption and GHG emissions in the residential sector.

As part of step (1) and to ensure that the review is performed correctly, scientific papers were researched using the appropriate keywords. Table 1 shows the keywords used for the SLR. These keywords were chosen based on [5]. These authors show that the specialised literature considers four main groups of factors to explain household energy consumption. These factors are the climate, equipment, technical characteristics of the dwelling, and socioeconomics. Column 1 of Table 1 details the search criteria. A keyword added to those proposed by [5] is economics. In this sense, for example, [6] approach energy poverty by cross-referencing data on economic vulnerability and household disposable income. Although the literature points to socioeconomic factors as determinants of energy consumption, it is possible to use a narrower keyword such as "Economics". This makes it easier to identify relevant papers focused on aspects such as comfort and fuel poverty for our SLR.

Table 1. Keywords used in the systematic literature review.

Research	Type	Number	Year of Publication																			
Kesearch	document	Number	2000	2001	2002	2003	2004	2005	2006	2007	2008	2009	2010	2011	2012	2013	2014	2015	2016	2017	2018	2019
Energy consumption in the	article	252	3	6	5	2	1	3	2	6	5	4	9	11	12	9	22	22	25	35	36	34
residential sector + climate	review	30							1	1		1			1	2	2	3	6	5	4	4
Energy consumption in the	article	90				1	1		2		6	1	6	4	3	7	3	6	11	12	17	10
residential sector + equipment	review	13				1				1		2	1	3			1			1	2	1
Energy consumption in the	article	1												1								
residential sector technical characteristics of the	review	1													1							
dwelling Energy consumption in the	article	1																	1			
residential sector + socioeconomics	review	0																				
Energy consumption in the	article	135	3	2	2	1	3	2	2	3	2	4	5	5	3	7	9	17	13	16	15	21
residential sector + economics	review	16							1			1		1	3			3	2	3		2

Source: Own elaboration based on Scopus, WOS, SciELO and Google Scholar.

From the documents in Table 1, the SLR enables the analysis of scientific fields, lines of research, authors, countries of residence, institutional affiliations and years of publication. All this information was properly categorised using two software tools: VOSviewer and CitNetExplorer [7,8]. Figure 2 shows the structure of the SLR performed.

Figure 2 describes how the documents analysed were selected. After filtering the total number of publications, taking into account the documents duplicated in the different search sources, the types of publications, the topics relevant to the research, and the years of publication considered, we obtained 685 publications, which were used to carry out the bibliometric analysis. Once the publications were obtained, the second research objective was then addressed by analysing and categorising the main recommended policy measures.

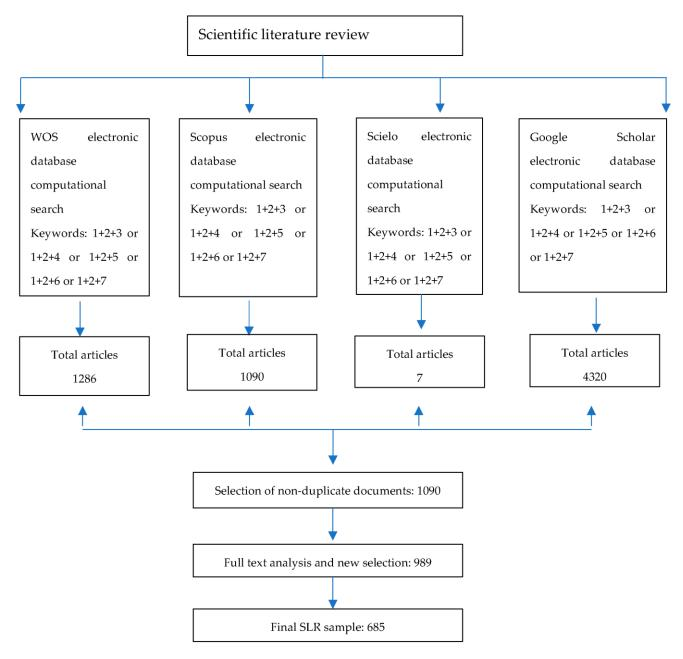


Figure 2. Criteria used and steps followed in the scientific literature review.

3. Results

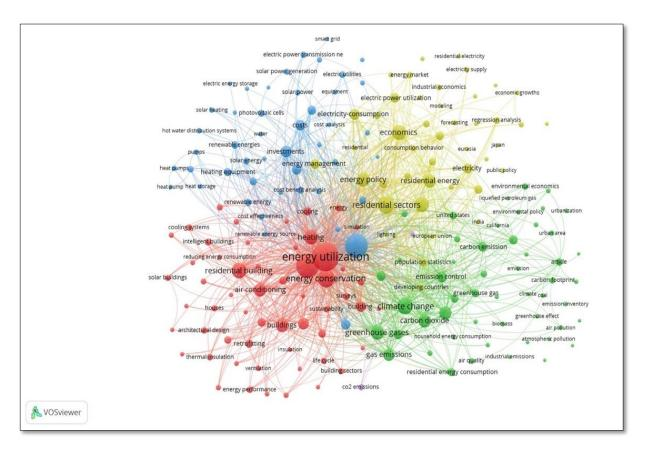
3.1. Answer to Question 1. Systematic Literature Review

3.1.1. Keywords

The VOSviewer program was used to identify the main keywords in the selection of papers, regardless of whether they were identified as such by their authors (Table 1). The total number of valid publications was 685. Articles on topics unrelated to our focus of interest were excluded manually (end part of Figure 2). Figure 3 shows the keywords considered in the computational analysis and the map of connections between them.

The size of the nodes in the map shown in Figure 3 represents the number of times the same keyword is repeated. The larger the node is, the more the keyword is repeated in the scientific papers analysed. The distance from the main nodes indicates the intensity of the linkage between the different keywords within the texts studied.

Figure 3 shows the grouping of data, which helps identify the document's keywords. Only the 200 most repeated keywords are mapped. Our analysis considered both the



keywords identified by the software in the text as well as those identified as such by the authors.

Figure 3. Identification of keywords considered in the analysis and the relationships between them. Source: Own elaboration based on VOSviewer.

From the keywords in Figure 3, it is possible to determine the scientific fields of the publications analysed. Figure 4 shows the importance of each.

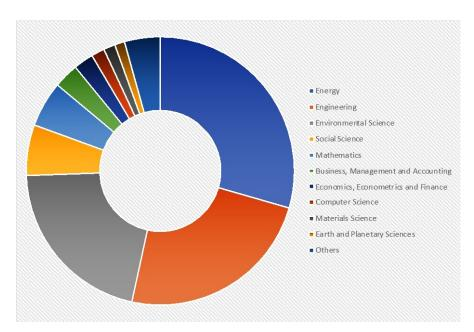


Figure 4. Main scientific fields. Source: Own elaboration based on the publications under study.

Figure 4 shows that the Social Sciences are under-represented in the selection of publications.

The computational bibliometric analysis also allows the aggregation of keyword nodes with a certain degree of homogeneity by presenting them grouped in clusters. To facilitate the analysis, the clusters appear in different colours (Table 2).

Table 2. Grouping of keywords into clusters.

Number	Colour	Group According to Illustration						
1	Red	Energy utilization, energy efficiency, heating, energy conservation, residential building building and buildings						
2	Green	Climate change, carbon dioxide, greenhouse gases						
3	Blue	Housing						
4	Lemon green	Economics, energy policy, residential energy, residential sector, electricity						

Source: Own elaboration.

Table 2 shows the four clusters identified in the computational analysis.

The computational analysis yields interesting results. One of these results shows that the keywords identified as relevant in the analysis were not necessarily included by the authors in their list of keywords in their document summary; however, they are repeated in the main body text. This finding is shown in Table 3.

Table 3. Number of relevant keyword repetitions.

Keywords	Scopus Repetitions	Author Keywords	Index Keywords
Energy Utilization	567	0	567
Housing	437	34	229
Energy Efficiency	392	169	356
Residential Building	172	100	188
Energy Consumption	122	132	256
Buildings	119	113	250
Building	77	284	394
Climate Change	190	71	181

Source: Own elaboration.

The computational analysis was also performed by considering only the keywords chosen by the authors in the summary of their documents. Figure 5 maps this result. In this case, the terms "building" and "buildings" (singular and plural) are considered. Despite the lesser relevance of the term used in the plural (both when chosen by the authors and when it appears in the main text), we consider that it can enrich the analysis and, therefore, both plural and singular terms are considered.

Figure 5 considers only 50 keywords. "Energy efficiency" turned out to be the most relevant. It was classified in cluster 1 and in the keywords chosen by the authors (see Table 2).

In this research, the main focus will be on the results presented in Figure 2. Zooming in enables the different groups of words to be identified more clearly. To categorise the results obtained, we return to Figure 3. Separate maps for the keywords "energy utilization" and "energy efficiency" enable a more detailed analysis. These maps are shown in Figure 6.

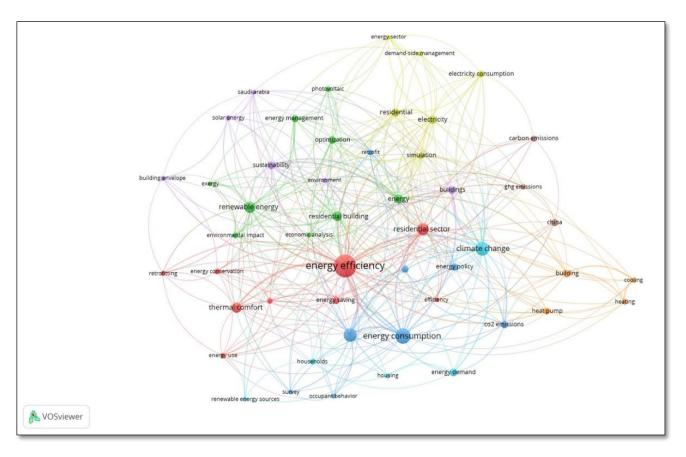


Figure 5. Keywords identified by authors. Source: Own elaboration based on VOSviewer.

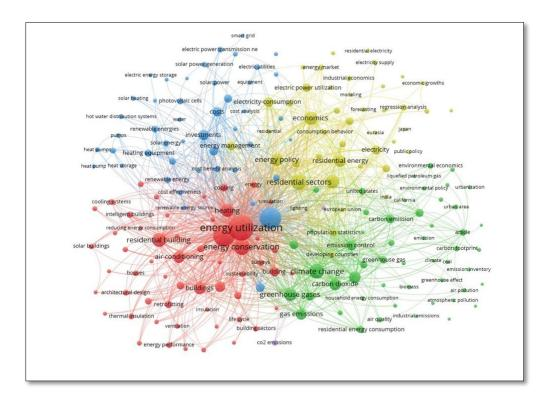


Figure 6. "Energy utilization" and "energy efficiency" detail and networks. Source: Own elaboration based on VOSviewer.

3.1.2. Authors, Networking and Other Relevant Results

Figure 7 shows the relationships between articles and authors. VOSviewer enables the authors with the highest use of each of the keywords analysed to be identified. The software enables keyword use to be identified by means of circle colour and size. Chen and Zhang are the main authors, and their publications are concentrated between 2013 and 2021. In addition to the above, Wang is among the most cited. These three authors appeared as first and second authors in the scientific papers analysed. Mahlia also contributes some relevant papers (9) and has participated as the first author in the majority of them. His publications are concentrated between 2002 and 2012. It is worth highlighting the contribution of research in different clusters, showing the existence of collaborative networks between lines of work. For example, it is observed that Zhang makes contributions in 10 different groups, generating a connection node. The same is true for Chen, who is connected to 6 groups through 5 papers and 22 links between different authors. Another author who can be identified in the graph is Tao, who has been publishing since 1994 and increasing his number of publications over time, linking to 4 different clusters in this research and generating 20 links to other authors.

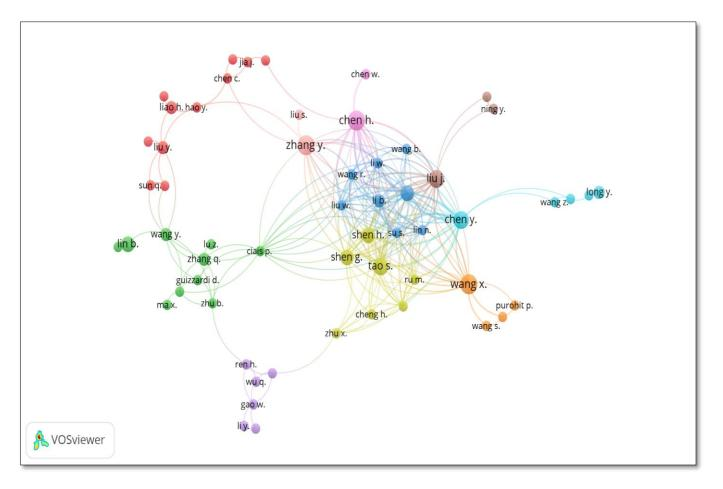


Figure 7. Map of author/publication relationship. Source: Own elaboration based on VOSviewer.

The next category of the SLR analyses the type of publication. The finding is that the majority of these are scientific articles (624). This is shown in Table 4.

Given the relevance of the scientific articles, it is interesting to analyse the principal journals in which they are published. These results are shown in Table 5. The Energy and Buildings journal stands out from the rest, accounting for 8.8% of the total analysed, despite having started publishing four years after the second in the ranking (Energy Policy). Energy and Buildings had an impact factor of 5.879 at the time this research was conducted.

It is worth noting the evolution of the Energies journal, as its publications date from 2016 to 2021 and it already has 80% of what has been achieved by Energy and Buildings.

Table 4. Number of publications by document type.

Document Type	Quantity
Article	624
Review	57
Conference paper	2
Data paper	1
Short survey	1

Source: Own elaboration.

Table 5. Top journals publishing on analysed topics.

Journal	Publisher	Article	Conference paper	Review	Data Paper	Short survey	Empty	Total	%	Year
Energy and Buildings	Elsevier	59	1					60	8.8	2004–2022
Energy Police	Elsevier	52	0					52	7.6	2000-2022
Energies	MPDI AG	43		5				48	7.0	2016-2021
Energy	Elsevier	43		1				44	6.4	2001-2021
Applied Energy	Elsevier	38						38	5.5	2011-2022
Renewable and Sustainable Energy Reviews	Elsevier	4		32				36	5.3	2003–2022
Journal of Cleaner Production	Elsevier	26		1				27	3.9	2014-2021
Sustainability (Switzerland)	MDPI	24						24	3.5	2015-2021
Energy Economics	Elsevier B.V.	15						15	2.2	2000-2021
Energy Efficiency	Springer	12		2				14	2.0	2009-2021
Other		304	1	17	1	1	3	327	47.7	
Total			2	58	1	1	3	685	100	

Source: Own elaboration.

Another relevant category is the relationship between publications and the authors' countries of residence. If we take the first author's country of residence as a criterion, the United States achieved the highest participation, followed by China, Spain, Italy and the United Kingdom. Figure 8 shows the 14 countries with 20 or more publications.

Finally, the SLR conducted enables the main research centres or universities leading the papers to be identified. For this purpose, the criterion of the first author is used to assign the document to an institution. It can be seen that the University of Tehran has the largest number of affiliated authors in these topics, followed by the University of Malaya and the University of Seville. Figure 9 shows the institutions with six or more affiliates.

3.2. Answer to Question 2. Main Measures Aimed at Reducing Residential Energy Consumption

The SLR conducted allows the second research question to be answered, and thus enables the second objective of this research to be achieved. In the past ten years, the number of publications analysing residential energy policies has increased significantly. There has been a notable increase since 2018, excluding the trend in 2020 due to the COVID-19 pandemic (Figure 10). The publishing work by the Renewable and Sustainable Energy Review journal should be highlighted, with 177,045 citations in 2021 (Figure 11).

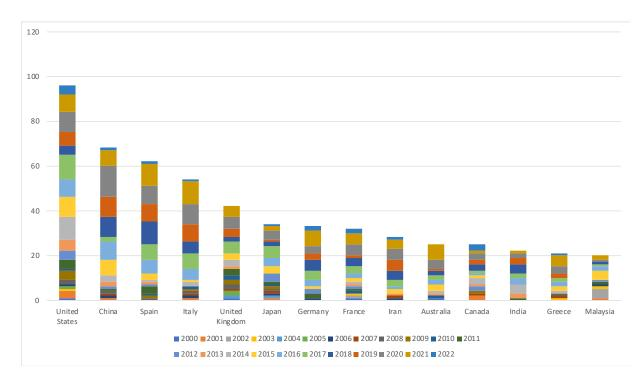


Figure 8. Countries with the highest number of publications. Source: Own elaboration based on the documents studied.

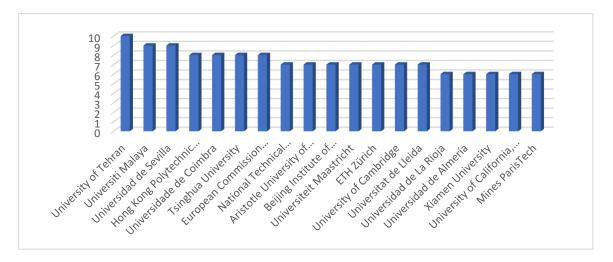
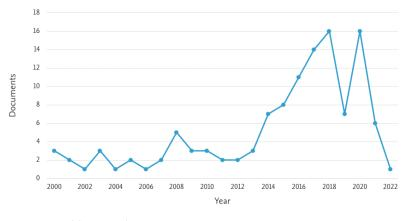
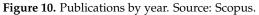


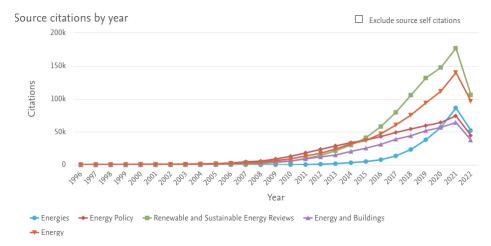
Figure 9. Institutions with the highest number of affiliates. Source: Own elaboration based on the documents studied.

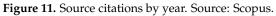
The papers identified by the SLR reveal that the main policies aimed at residential energy consumption can be classified into three groups: (i) policies aimed at reducing its environmental impact; (ii) policies based on the use of smart devices; and (iii) policies aimed at influencing the behaviour of agents through economic incentives. Up to 13 different measures have been identified. Table 6 shows the most relevant literature classified by groups of measures.











There are four countries whose residential sectors have been analysed the most: the United States, the United Kingdom, China and Italy (see Figure 12).

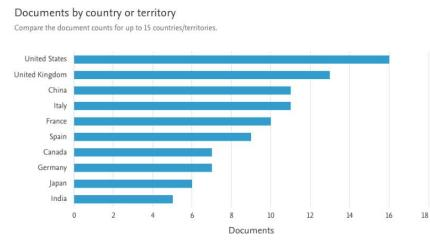


Figure 12. Number of publications by country. Source: Scopus.

Approach	Energy Policy	Documents
Environmental	Net-zero buildings	[9–11]
	Construction materials	[12]
	Climate change mitigation	[13,14]
Use of smart devices	ІоТ	[15,16]
	Building modelling	[17–21]
	Theoretical calculation models	[22,23]
Economy	Financial instruments	[24]
	Energy subsidy	[25]
	Residential heating	[26,27]
	Energy efficiency	[28–30]
	Energy management	[16,31–33]
	Non-conventional renewable energies	[34]

Table 6. Approaches classified by measures aimed at reducing residential energy consumption.

Source: Own elaboration.

Measures aimed at reducing the environmental impact of residential energy consumption are mainly directed at improving the energy efficiency of dwellings. The ultimate goal is to make them net-zero buildings. [35] studied residential and non-residential construction in Austria with the goal of building near-zero energy consumption buildings. These authors recommend certification and construction under environmental standards but stress the importance of public policies on this issue. On the other hand, [22] use the quantile regression method, which permits us to find out which are the differentiating impacts for the study of energy performance gaps in different types of dwellings.

Building materials suitable for reducing energy consumption have also received considerable attention from public decision-makers [12,36]. Parts of the measures on materials are designed to ensure comfort while reducing energy consumption requirements. Efficient construction systems enable energy consumption to be reduced. For existing dwellings, solutions based on retrofitting buildings with thermal insulation that allows less temperature leakage to the outside have been proposed. This insulation includes the thermal envelope of walls and floors, changing window types and/or improving roof insulation [29,29]. In this vein, the author also highlights the importance of these solutions for historical buildings in Europe, considering that air-conditioning systems account for the highest energy consumption in dwellings (on heating and cooling degree-days). Other solutions for improving the air conditioning and thermal comfort of dwellings also emerge from this, such as ventilated façades [17,17] and eco-friendly walls and ceilings, inter alia.

According to data from the [37] Corporación de Desarrollo Tecnológico (Technological Development Corporation) (2018), in Chile, 53% of energy consumption is from heating, 20% from domestic hot water and the rest from lighting and daily home appliances. It is now worth pointing out that, as defined by [38], the building materials should be studied based on the area's climate to achieve more efficient construction solutions, especially for new buildings, preventing thermal bridging when making the building envelope and generating a thermal mass based on the climate characteristics. This issue is also connected to the architectural features of the dwelling, by considering the direction of the building for the use of solar energy and the necessary vents to prevent damp caused by condensation inside the dwellings.

The literature provides evidence to support this type of decision. Ref. [33] used the QGIS software to identify regional heating or cooling degree-days and their relationship with household energy consumption. Ref. [32] also analysed the climate variable by relating it to the conditions and size of dwellings and the household income level. Similarly, Ref. [24]

proposed a reduction in particulate matter when heating systems are based on the use of biomass.

Ref. [39] analysed urban areas in Tanzania where coal is the most commonly used fuel for heating in residential areas. Ref. [40] reported similar results after analysing 51 Japanese cities. These authors highlight the differences linked to the socioeconomic, demographic and climate levels of the population studied and the importance of incorporating these variables into new policies.

Regarding climate change mitigation, Ref. [41] identify the need to move towards energy transition in all sectors, including the residential sector. As regards the case of Italy, these authors argue that GHG emissions could be reduced by 68% by 2050 if measures and changes are implemented in the use of fuels for energy production.

China, Austria and the United Kingdom are the countries that have the most developed studies on the use of smart devices. One of the most discussed topics has been the need for energy-efficient buildings and energy-efficient appliances. In line with the above, Refs. [42,42] analysed policies that incentivise the consumer in processes related to building energy storage without the need for central coordination through smart metres and software applications that would enable the inhabitants to act as prosumers.

Regarding the case of Spain, Ref. [24] have analysed the use of financial instruments to promote both improvements in housing energy efficiency and the introduction of renewable energies. However, the latter objective is controversial in the literature.

Ref. [43] reach similar conclusions when addressing buildings in the U.S. state of California. The authors emphasise the importance of renewable energies, considering that current constructions require a greater use of electrical energy both for heating and cooling (in summer). In the same line but with regards to the state of New Jersey, Ref. [44] propose the use of heat pumps as a form of energy use for heating in the residential sectors, reducing the environmental impact of houses that only use electricity.

While the use of photovoltaic panels can reduce non-emission-free energy consumption by up to 54% in multifamily dwellings, controversy in the literature arises because total energy consumption may end up increasing. Such is the case of Japan, where there is evidence that in houses with photovoltaic panels, total electricity consumption increased by 3.02% [45]. In these situations, policies aimed at replacing residential energy sources may be inducing a rebound effect on total energy consumption if a life-cycle analysis perspective is adopted, which includes the emissions associated with the manufacture and distribution of the devices used in the houses as a result of the replacement of conventional energy sources.

Finally, the results of energy subsidies granted to certain families have also been controversial. Ref. [25] showed that households that received energy subsidies consumed twice as many kWh/month as households that did not.

In any case, the measures listed above can be expanded by including an analysis of CO_2 emissions in the residential sector that encompasses the role played by the cement industry. Although this goes beyond the focus of this article, it is worth discussing due to the concerns expressed by both technical and academic communities. Two research topics can be highlighted: (i) Substituting a percentage of conventional cement with other materials, such as nanomaterials, to reduce CO_2 emissions by decreasing the production of Portland cement and enhancing the resilience of Portland cement-based concretes against hazards such as fire, earthquakes, and aggressive industrial environments (e.g., [46]; (ii) Making efforts to properly rehabilitate existing reinforced concrete (RC) buildings in terms of seismic performance (e.g., [47,48]) and considering the use of more efficient and thinner concrete jackets (e.g., [49–52]).

4. Discussion and Main Conclusions

4.1. Conclusions

The computational bibliometric review (SLR) performed in this research is a useful tool to achieve the two intended objectives: (i) To fill the gap in the existing literature on this

type of review; and (ii) to present a systematic and orderly overview of the main measures implemented to reduce residential energy consumption.

Despite the emerging number of publications, the connection between the different scientific approaches to the topic is weak. Interdisciplinary approaches are scarce. This weak connection between disciplines poses a barrier to finding effective measures to reduce energy consumption. Therefore, one of the main conclusions is that there is a significant lack of connection between scientific fields. More specifically, the fields of energy, engineering and environmental science are those that have addressed these topics the most. The sub-field with the largest presence is energy, with 29.5%, followed by engineering (23.9%) and the environment (21.3%).

A second conclusion is the lack of contributions from the field of social sciences. This is a particular concern when we analyse the most frequent keywords in research and the most widely used measures aimed at reducing residential energy consumption. The reason is that a significant part of these measures is related to the use of financial instruments or subsidies, and their correct design requires further results from the field of social sciences.

The previous conclusion is reinforced when we analyse the importance of the keywords "energy utilization" and "energy efficiency" in the research documents. In the first case, the influence of household income has been highlighted by the literature; however, it is beyond the scope of papers published in the predominant scientific fields such as energy, engineering or environmental science.

In the second case, it should be noted that advances in energy efficiency depend not only on the improvement in building materials but also on the efficiency with which the measures allow households to make changes in the equipment or construction of their homes. This reinforces our recommendation for greater cooperation between researchers from different scientific fields.

4.2. Recommendations and Further Research

The analysis leads to the conclusion that the weak connection between the scientific disciplines that analyse residential energy consumption acts as a barrier to scientific progress. Based on the results obtained, our recommendation is to increase the publication of scientific papers in the area of social sciences. An interesting focus for future research would be the evaluation of the good results obtained in the main countries and journals publishing on the topic under analysis.

It is also recommended to extend the analysis of the GHG emissions residential sector related with those related with the cement plans activity since a large proportion of GHG emissions comes from the industry of the production of cement, which is the main ingredient for producing concrete. Focus might be put on two research topics: (i) To substitute a percentage of cement with other low carbon emissions materials and (ii) to properly seismically rehabilitate existing reinforced concrete buildings.

4.3. Limitations

The exclusive use of scientific papers published in English is a limitation of the conclusions obtained. Documents published in Spanish were used only in the specific case of Chile. Future research should overcome this limitation. However, the most influential scientific publications are in English. The limitation of establishing a link between a publication and the country behind it based solely on the criterion of the first author should also be considered.

Finally, it is possible to conclude that the main measures implemented that have been aimed at reducing household energy consumption and associated GHG emissions are environmental in nature, focus on the use of smart applications, and frequently use economic incentives to promote them. It is recommended that future analyses consider a behavioural economics approach to better understand the reaction of agents to the available incentives so that the most cost-effective ones are chosen. **Funding:** The first and second authors wish to acknowledge the funding provided by the Universidad Autónoma de Chile (Chile) and the Departamento de Análisis Económico y Economía Política (Department of Economic Analysis and Political Economy) at the University of Seville. The second author also wishes to acknowledge the funding provided by the following institutions: (1) the Regional Government of Andalusia (project SEJ-132); and (2) the Cátedra de Economía de la Energía y del Medio Ambiente (The Chair of Economics of Energy and Environment) sponsored by Red Eléctrica de España at the University of Seville.

Conflicts of Interest: The authors declare no conflict of interest. The funders had no role in the design of the study; in the collection, analyses, or interpretation of data; in the writing of the manuscript; or in the decision to publish the results.

References

- 1. IEA. Edificios. September 2022. Available online: https://www.iea.org/reports/buildings (accessed on 8 January 2023).
- Safarzadeh, S.; Rasti-Barzoki, M.; Hejazi, S.R. A review of optimal energy policy instruments on industrial energy efficiency programs, rebound effects, and government policies. *Energy Policy* 2020, 139, 111342. [CrossRef]
- Tranfield, D.; Denyer, D.; Smart, P. Towards a Methodology for Developing Evidence-Informed Management Knowledge by Means of Systematic Review. Br. J. Manag. 2003, 14, 207–222. [CrossRef]
- Fink, A. Conducting Research Literature Reviews: From the Internet to Paper, 5th ed; Library of Congress Cataloging-in-Publication data, Editon; SAGE Publications: London, UK, 2019; Available online: https://books.google.es/books?id=IVh_DwAAQBAJ (accessed on 22 April 2023).
- Cansino, J.M.; Dugo, V.; Gálvez-Ruiz, D.; Román-Collado, R. What drove electricity consumption in the residential sector during the SARS-CoV-2 confinement? A special focus on university students in southern Spain. *Energy* 2023, 262, 125467. [CrossRef] [PubMed]
- Castaño-Rosa, R.; Solís-Guzmán, J.; Marrero, M. A novel Index of Vulnerable Homes: Findings from application in Spain. *Indoor* Built Environ. 2020, 29, 311–330. [CrossRef]
- 7. van Eck, N.J.; Waltman, L. CitNetExplorer: A new software tool for analyzing and visualizing citation networks. *J. Informetr.* 2014, *8*, 802–823. [CrossRef]
- 8. van Eck, N.J.; Waltman, L. Citation-based clustering of publications using CitNetExplorer and VOSviewer. *Scientometrics* 2017, 111, 1053–1070. [CrossRef]
- 9. Abdul-Zahra, A.S.; Al Jubori, A.M. Potential evaluation and analysis of near-to-net zero energy building in hot and dry climate. *Energy Convers. Manag.* X 2021, 12, 100146. [CrossRef]
- Li, Y.; Arulnathan, V.; Heidari, M.D.; Pelletier, N. Design considerations for net zero energy buildings for intensive, confined poultry production: A review of current insights, knowledge gaps, and future directions. *Renew. Sustain. Energy Rev.* 2022, 154, 111874. [CrossRef]
- 11. Tori, F.; Bustamante, W.; Vera, S. Analysis of Net Zero Energy Buildings public policies at the residential building sector: A comparison between Chile and selected countries. *Energy Policy* **2022**, *161*, 112707. [CrossRef]
- 12. Bashir, A.W.; Leite, B.C.C. Performance of aerogel as a thermal insulation material towards a sustainable design of residential buildings for tropical climates in Nigeria. *Energy Built Environ.* **2022**, *3*, 291–315. [CrossRef]
- 13. Adua, L. Super polluters and carbon emissions: Spotlighting how higher-income and wealthier households disproportionately despoil our atmospheric commons. *Energy Policy* **2022**, *162*, 112768. [CrossRef]
- 14. Dou, X.; Wang, Y.; Ciais, P.; Chevallier, F.; Davis, S.J.; Crippa, M.; Janssens-Maenhout, G.; Guizzardi, D.; Solazzo, E.; Yan, F.; et al. Near-real-time global gridded daily CO₂ emissions. *Innovation* **2022**, *3*, 100182. [CrossRef]
- 15. Fekri, H.; Soltani, M.; Hosseinpour, M.; Alharbi, W.; Raahemifar, K. Energy simulation of residential house integrated with novel IoT windows and occupant behavior. *Sustain. Cities Soc.* **2022**, *78*, 103594. [CrossRef]
- Rochd, A.; Benazzouz, A.; Ait Abdelmoula, I.; Raihani, A.; Ghennioui, A.; Naimi, Z.; Ikken, B. Design and implementation of an AI-based & IoT-enabled Home Energy Management System: A case study in Benguerir—Morocco. *Energy Rep.* 2021, 7, 699–719. [CrossRef]
- 17. Mercader-Moyano, P.; Anaya-Durán, P.; Romero-Cortés, A. Eco-efficient ventilated facades based on circular economy for residential buildings as an improvement of energy conditions. *Energies* **2021**, *14*, 7266. [CrossRef]
- Mushtaha, E.; Salameh, T.; Kharrufa, S.; Mori, T.; Aldawoud, A.; Hamad, R.; Nemer, T. The impact of passive design strategies on cooling loads of buildings in temperate climate. *Case Stud. Therm. Eng.* 2021, 28, 101588. [CrossRef]
- Shimoda, Y.; Sugiyama, M.; Nishimoto, R.; Momonoki, T. Evaluating decarbonization scenarios and energy management requirement for the residential sector in Japan through bottom-up simulations of energy end-use demand in 2050. *Appl. Energy* 2021, 303. [CrossRef]
- 20. Theile, P.; Kesnar, C.; Czock, B.H.; Moritz, M.; Novirdoust, A.A.; Coors, V.; Wagner, J.; Schröter, B. There's no place like home—The impact of residential heterogeneity on bottom-up energy system modeling. *Energy Build.* 2022, 254, 111591. [CrossRef]
- William, M.A.; Suárez-López, M.J.; Soutullo, S.; Hanafy, A.A. Techno-economic evaluation of building envelope solutions in hot arid climate: A case study of educational building. *Energy Rep.* 2021, 7, 550–558. [CrossRef]

- 22. Bakaloglou, S.; Charlier, D. The role of individual preferences in explaining the energy performance gap. *Energy Econ.* **2021**, 104, 105611. [CrossRef]
- 23. Zhang, T.; Mi, H. Factors influencing CO₂ emissions: A framework of two-level LMDI decomposition method. *RISTI—Rev. Iber. Sist. Tecnol. Inf.* **2016**, 2016, 261–272.
- Ibañez Iralde, N.S.; Pascual, J.; Salom, J. Energy retrofit of residential building clusters. A literature review of crossover recommended measures, policies instruments and allocated funds in Spain. *Energy Build.* 2021, 252, 111409. [CrossRef]
- 25. Albatayneh, A.; Juaidi, A.; Abdallah, R.; Peña-Fernández, A.; Manzano-Agugliaro, F. Effect of the subsidised electrical energy tariff on the residential energy consumption in Jordan. *Energy Rep.* **2022**, *8*, 893–903. [CrossRef]
- Moloodpoor, M.; Mortazavi, A. Simultaneous optimization of fuel type and exterior walls insulation attributes for residential buildings using a swarm intelligence. *Int. J. Environ. Sci. Technol.* 2022, 19, 2809–2822. [CrossRef]
- 27. Nava-Guerrero, G.-D.-C.; Hansen, H.H.; Korevaar, G.; Lukszo, Z. An agent-based exploration of the effect of multi-criteria decisions on complex socio-technical heat transitions. *Appl. Energy* **2022**, *306*, 118118. [CrossRef]
- Berretta, M.; Furgeson, J.; Wu, Y.; Zamawe, C.; Hamilton, I.; Eyers, J. Residential energy efficiency interventions: A meta-analysis of effectiveness studies. *Campbell Syst. Rev.* 2021, 17, e1206. [CrossRef]
- 29. Dervishi, S.; Pashako, F.; Dushaj, X.; Dervishi, I.O. Energy performance optimization of traditional housing in Mediterranean climate. *J. Build. Eng.* **2022**, *45*, 103423. [CrossRef]
- Wenninger, S.; Kaymakci, C.; Wiethe, C. Explainable long-term building energy consumption prediction using QLattice. *Appl. Energy* 2022, 308, 118300. [CrossRef]
- Koasidis, K.; Marinakis, V.; Nikas, A.; Chira, K.; Flamos, A.; Doukas, H. Monetising behavioural change as a policy measure to support energy management in the residential sector: A case study in Greece. *Energy Policy* 2022, 161, 112759. [CrossRef]
- Kotsila, D.; Polychronidou, P. Determinants of household electricity consumption in Greece: A statistical analysis. *J. Innov. Entrep.* 2021, *10*, 19. [CrossRef]
- 33. Nishimwe, A.M.R.; Reiter, S. Estimation, analysis and mapping of electricity consumption of a regional building stock in a temperate climate in Europe. *Energy Build.* **2021**, 253, 111535. [CrossRef]
- 34. Doytch, N.; Narayan, S. Does transitioning towards renewable energy accelerate economic growth? An analysis of sectoral growth for a dynamic panel of countries. *Energy* **2021**, 235, 121290. [CrossRef]
- 35. Geissler, S.; Spitzbart, C. Sustainable buildings in Austria—Performance indicators and implications on the construction industry. *WIT Trans. Ecol. Environ.* **2010**, *128*, 539–550. [CrossRef]
- 36. Ozarisoy, B.; Altan, H. Developing an evidence-based energy-policy framework to assess robust energy-performance evaluation and certification schemes in the South-eastern Mediterranean countries. *Energy Sustain. Dev.* **2021**, *64*, 65–102. [CrossRef]
- Corporación de Desarrollo Tecnológico. Informe Final de Usos de la Energía de los Hogares de Chile 2018. (n.d.). Available online: https://energia.gob.cl/sites/default/files/documentos/informe_final_caracterizacion_residencial_2018.pdf (accessed on 22 April 2023).
- 38. Tükel, M.; Tunçbilek, E.; Komerska, A.; Keskin, G.A.; Arıcı, M. Reclassification of climatic zones for building thermal regulations based on thermoeconomic analysis: A case study of Turkey. *Energy Build.* **2021**, 246, 111121. [CrossRef]
- Doggart, N.; Ruhinduka, R.; Meshack, C.K.; Ishengoma, R.C.; Morgan-Brown, T.; Abdallah, J.M.; Spracklen, D.V.; Sallu, S.M. The influence of energy policy on charcoal consumption in urban households in Tanzania. *Energy Sustain. Dev.* 2020, 57, 200–213. [CrossRef]
- 40. Jiang, Y.; Long, Y.; Liu, Q.; Dowaki, K.; Ihara, T. Carbon emission quantification and decarbonization policy exploration for the household sector—Evidence from 51 Japanese cities. *Energy Policy* **2020**, *140*, 111438. [CrossRef]
- 41. Bompard, E.; Botterud, A.; Corgnati, S.; Huang, T.; Jafari, M.; Leone, P.; Mauro, S.; Montesano, G.; Papa, C.; Profumo, F. An electricity triangle for energy transition: Application to Italy. *Appl. Energy* **2020**, *277*, 115525. [CrossRef]
- Zakeri, B.; Cross, S.; Dodds, P.E.; Gissey, G.C. Policy options for enhancing economic profitability of residential solar photovoltaic with battery energy storage. *Appl. Energy* 2021, 290, 116697. [CrossRef]
- 43. White, B.W.; Niemeier, D. Quantifying Greenhouse Gas Emissions and the Marginal Cost of Carbon Abatement for Residential Buildings under California's 2019 Title 24 Energy Codes. *Environ. Sci. Technol.* **2019**, *53*, 12121–12129. [CrossRef]
- 44. Smith, M.; Bevacqua, A.; Tembe, S.; Lal, P. Life cycle analysis (LCA) of residential ground source heat pump systems: A comparative analysis of energy efficiency in New Jersey. *Sustain. Energy Technol. Assess.* **2021**, 47, 101364. [CrossRef]
- Raziei, A.; Hallinan, K.P.; Brecha, R.J. Clean energy utility for multifamily housing in a deregulated energy market. *Energy Build.* 2016, 127, 806–817. [CrossRef]
- 46. Franco-Luján, V.A.; Montejo-Alvaro, F.; Ramírez-Arellanes, S.; Cruz-Martínez, H.; Median, D.I. Nanomaterial-Reinforced Portland-Cement-Based Materials: A Review. *Nanomaterials* **2023**, *13*, 1383. [CrossRef] [PubMed]
- 47. Bianco, V.; Granati, S. Expeditious seismic assessment of existing moment resisting frame reinforced concrete buildings: Proposal of a calculation method. *Eng. Struct.* **2015**, *101*, 715–732. [CrossRef]
- Bianco, V.; Monti, G.; Vari, A.; Palmieri, G. Seismic amelioration of existing reinforced concrete buildings: Strategy to optimize the amount of reinforcement for joints. In Proceedings of the 6th International Conference on Computational Methods in Structural Dynamics and Earthquake Engineering, COMPDYN2017, Rhodes Island, Greece, 15–17 June 2017; pp. 2823–2842. [CrossRef]
- 49. Shannag, M.J.; Alhassan, M.A. Seismic Upgrade of Interior Beam-Column Subassemblages with High-Performance Fiber Reinforced Concrete Jackets. ACI Struct. J. 2005, 102, 131.

- 50. Tsonos, A.G. Effectiveness of CFRP-jackets and RC-jackets in post-earthquake and pre-earthquake retrofitting of beam-column subassemblages. *Eng. Struct.* **2008**, *30*, 777–793. [CrossRef]
- 51. Tsonos, A.D.G. Performance enhancement of R/C building columns and beam-column joints through shotcrete jacketing. *Eng. Struct.* 2010, *32*, 726–740. [CrossRef]
- 52. UNI-EN 1504-3:2006; Products and Systems for the Protection and Repair of Concrete Structures—Definitions, Requirements, Quality Control and Evaluation of Conformity—Part 3: Structural and Non-Structural Repair. BSI: London, UK, 2006.

Disclaimer/Publisher's Note: The statements, opinions and data contained in all publications are solely those of the individual author(s) and contributor(s) and not of MDPI and/or the editor(s). MDPI and/or the editor(s) disclaim responsibility for any injury to people or property resulting from any ideas, methods, instructions or products referred to in the content.