

OPEN ACCESS

Citation: Cebrino J, Portero de la Cruz S (2020) A worldwide bibliometric analysis of published literature on workplace violence in healthcare personnel. PLoS ONE 15(11): e0242781. https://doi.org/10.1371/journal.pone.0242781

Editor: Vineet Gupta, University of California San Diego, UNITED STATES

Received: March 1, 2020

Accepted: November 10, 2020

Published: November 23, 2020

Copyright: © 2020 Cebrino, Portero de la Cruz. This is an open access article distributed under the terms of the Creative Commons Attribution License, which permits unrestricted use, distribution, and reproduction in any medium, provided the original author and source are credited.

Data Availability Statement: All relevant data are within the manuscript and its <u>Supporting</u> <u>Information</u> files.

Funding: The authors received no specific funding for this work.

Competing interests: The authors have declared that no competing interests exist.

RESEARCH ARTICLE

A worldwide bibliometric analysis of published literature on workplace violence in healthcare personnel

Jesús Cebrino 1*, Silvia Portero de la Cruz²

- 1 Department of Preventive Medicine and Public Health, Faculty of Medicine, University of Seville, Seville, Spain, 2 Department of Nursing, Pharmacology and Physiotherapy, Faculty of Medicine and Nursing, University of Córdoba, Córdoba, Spain
- * jcebrino@us.es

Abstract

Background

Workplace violence in healthcare professionals has become a worldwide public health problem and has been the focus of numerous publications; however, currently, no macroscopic overviews of this research based on bibliometric analysis have been carried out. Therefore, the main aim of this study was to analyse the research trends focusing on workplace violence in healthcare personnel over the last 27 years.

Materials and methods

A bibliometric study was conducted from 1992 to 2019 in the field of workplace violence in healthcare personnel using the Scopus database. The author co-citation analysis was carried out using VOSviewer software. A worldwide map was created with Mapchart and word cloud image was created using Wordart. Descriptive and inferential statistics were applied.

Findings

1791 records were analysed, 1376 of which (76.83%) were articles, with "Medicine" the most frequent subject category (58.91%). English was the predominant language (93.41%). From 2004 onwards, there was an exponential rise in the number of publications (R^2 coefficient = 0.89; p < 0.0001) and the number of annual citations gradually increased from 1995 (R^2 coefficient = 0.73; p < 0.0001). The University of Cincinnati (United States) was the institution (and country) with the highest number of publications (n = 30; n = 549), with D. M. Gates leading the ranking of the most productive authors (n = 21). Journal of Nursing Management was the most active journal publishing on the topic (n = 34) and the commonest keyword was "human/s" (16.43%).

Conclusion

From 1992 to 2019, worldwide research into the published literature on workplace violence in healthcare personnel has grown steadily year by year, both in the number of documents

and the number of citations. United States and their institutions and researchers dominates this research output.

Introduction

Researchers currently have access to a large, fast-growing body of academic literature [1], and in this paper, bibliometric analysis has been applied to the topic of workplace violence in health-care personnel. Nowadays, workplace violence against healthcare professionals is a global concern [2, 3], targeted at the very people who play a central role in making a healthcare system work, providing the population with health services and improving health outcomes [4]. The National Institute for Occupational Safety and Health [5] defines workplace violence as "violent acts (including physical assaults and threats of assaults) directed toward persons at work or on duty". It is estimated that about one third of health workers are exposed to verbal abuse, sexual harassment, physical assault, aggression and threats from patients and visitors [6, 7].

Workplace violence has multiple negative physical [8] and psychological consequences for healthcare workers [9], leading to reduced job motivation [10], burnout [11], depression [12] and a desire to quit the job [13]. These consequences in turn affect the quality of care and put health-care provision at risk [14], not to mention the rise in absenteeism in the workplace [15] or increased costs, e.g. metal detectors and security guards [16].

The number of studies on workplace violence has risen substantially in recent years, there is still a need for a review of research patterns, as well as trends in health workers [17]. Bibliometric analysis is used to study a number of different indicators which allows to compare a variety of bibliometric statistics and correlations. Thus, the information presented in this article remains the best approach to providing provides a clear picture on the research progress achieved in violence on healthcare personnel, and it can assist practitioners and researchers in identifying fundamental influences from authors, journals, countries, institutions and keywords. This quantitative metric in conjunction with other types of metrics considered in our study and reflect the level of response elicited in the academic community (citation counts or h-index) serve as tools to assess research productivity [18]. On the other hand, it is important to take into account the output at the country level in the field of workplace violence in healthcare personnel because it provides a simple, objective measure (i.e. verifiable by anyone) of research performance, allowing cross-country comparisons to be made. In addition, the contribution from different countries is used by politicians, media and evaluation agencies when assessing scientific activity [19].

Bibliometric analysis provides a useful tool to study the development of global trends and offers an overview of the large number of publications, providing substantial empirical evidence to allow us to assess the impact of research knowledge on health issues [20]. It shows the latest advances, main topics, current gaps and cooperation patterns of researchers in a certain research field [7, 21]. At last, bibliometric analysis are nowadays abundantly used to inform research-policy and management decisions [22], for example, about research funding [23]. The main goal of this study is therefore to analyse the research trends focused on workplace violence in healthcare personnel over the last 27 years (from 1992 to 2019).

Material and methods

The research strategy showed different results for Web of Science (1977 documents), Scopus (1823 documents), PubMed (1030 documents), the Health and Medical Collection (683

documents), and the Psychology Database (133 documents). These results displayed a similar number of documents for Web of Science and Scopus, lower number of documents for Pubmed, and the Health and Medical Collection and Psychology Database had the lowest quantity and also included greater number of grey data than the other three databases (Web of Science, Scopus and PubMed). The significant difference between these databases was the theme and topic of the research, therefore, the main two databases were Web of Science and Scopus. Only one database was selected based on the coverage of the topic and the objective, and the fact that previous research indicated how Web of Science and Scopus have high similarities [24]. Based on previous research and the results obtained, it was decided to choose Scopus (Elsevier's database) since it was the major database focused on the topic [25, 26], providing necessary information for the quantitative analysis.

The literature search from 1992 to 2019 was performed on 29 January 2020 using the Scopus database. Scopus was used for this bibliometric content study because it is the largest abstract citation database of peer-reviewed literature, featuring smart tools to track, analyse and visualize research from over 23,500 journals (mostly peer-reviewed journals) and 194,000 books, as well as 9 million conference papers [27]. In addition, the Scopus database provides the most comprehensive overview of the world's research output in numerous fields of knowledge [22, 28].

A sound search strategy is a key requisite for a successful search for a comprehensive set of documents on a study topic [29]. The search formula was defined as in Table 1. The field code "TITLE-ABS-KEY" was used in the formula, so that if the keywords were present in the title, abstract or keywords of any documents, the related publications would be shown in the findings. The literature from the Scopus database was retrieved using a set of search terms, focusing on (a) "workplace violence" and (b) "healthcare personnel". The synonyms for these search terms were defined clearly and connected using the "OR" operator. Queries (a) and (b) were connected with the "AND" operator. The "NOT" operator was used to exclude records related to "domestic violence".

Two researchers (JC and SPC) independently verified the data entry and collection. Publications for which full text was not available were excluded. The data were organized by document types, subject categories, languages, number of publications per year, number of citations per year, journal name(s), author name(s), author affiliation(s), countries, publication title(s), number of citations per publication, citations per year and keywords. The keywords included in this study were the author's keywords, not the MeSH terms. We collected the impact factor and quartiles of journals in the 2018 Journal Citation Reports (JCR) and 2018 SCImago Journal Rank (SJR). The differences between the two researchers' verifications were discussed and a consensus was then reached.

The author co-citation analysis was carried out using VOSviewer software (version 1.6.8, Center for Science and Technology, Leiden University, the Netherlands). This open-source program allows us to visualise bibliometric maps and identify networks importing datasets from several sources, including Scopus [30], where the records are saved under the name "scopus.csv". Author co-citation analysis detects the intellectual structure of a research topic and is used to identify which authors are most frequently cited together. This analysis considers that two authors cited together share a thematic similarity, and a higher frequency of author co-citation implies a greater affinity between them [31]. Names of the authors have been standardized to avoid duplications.

The worldwide map was created with Mapchart (https://mapchart.net/world.html). Finally, a word cloud image was created, including all the keywords of the records as a visual semantic network using Wordart (https://wordart.com/). The larger the size of the keywords, the higher the frequency in the documents. Repeated keywords and the following terms were removed:

Table 1. Search strategy for workplace violence in healthcare personnel.

Scopus (2	29/01/2020)	
Number	Concept	Search strategy
#1	Workplace violence	"Occupational violen*" OR "occupational agress*" OR "occupational bullying" OR "occupational intimidation" OR "occupational disturb*" OR "occupational pester*" OR "occupational sexual harass*" OR "occupational harass*" OR "occupational abus*" OR "occupational hostil*" OR "occupational offen*" OR "occupational extort*" OR "occupational threat*" OR "occupational assault*" OR "workplace violen*" OR "workplace agress*" OR "workplace bullying" OR "workplace intimidation" OR "workplace disturb*" OR "workplace pester*" OR "workplace sexual harass*" OR "workplace harass*" OR "workplace abus*" OR "workplace hostil*" OR "workplace offen*" OR "workplace extort*" OR "workplace threat*" OR "workplace assault*" OR "work-related violen*" OR "work-related agress*" OR "work-related bullying" OR "work-related intimidation" OR "work-related disturb*" OR "work-related abus*" OR "work-related hostil*" OR "work-related abus*" OR "work-related hostil*" OR "work-related offen*" OR "work-related extort*" OR "work-related threat*" OR "work-related assault*".
#2	Healthcare personnel	"Health care practitioner*" OR "health care assistant*" OR "health care personnel" OR "health care staff" OR "health care worker*" OR "health care professional*" OR "health care provider*" OR "health care protitioner*" OR "health care prosional*" OR "health care provider*" OR "healthcare practitioner*" OR "healthcare assistant*" OR "healthcare personnel" OR "healthcare staff" OR "healthcare worker*" OR "health assistant*" OR "health personnel" OR "health staff" OR "health worker*" OR "health professional*" OR "health provider*" OR "medical practitioner*" OR "medical assistant*" OR "medical personnel" OR "medical staff" OR "medical worker*" OR "medical professional*" OR "medical provider*" OR "midwit* OR "nursing assistant*" OR "nursing personnel" OR "nursing professional*" OR "nursing provider*" OR "nursing staff" OR "nursing worker*" OR "nursing practitioner*" OR "nurses" OR "hysician*" OR "doctor*" OR "clinician*" OR "dentist* OR "dental assistant*" OR "dental personnel" OR "dental staff" OR "dental worker*" OR "dental provider*" OR "dental professional*" OR "dental provider*" OR "dental professional*" OR "dental professional*" OR "dental professional*" OR "physical therapist assistant*" OR "allied health personnel" OR "allied health professional*" OR "allied health professional*" OR "allied health professional*" OR "paramedical professional*" OR "health manager*" OR "health care manager*" OR "health care manager*" OR "clinical officer*".
#3	Domestic violence	"Spousal abuse" OR "spousal violence" OR "dating violence" OR "intimate partner violence" OR "intimate partner abuse" OR "domestic violence" OR "partner abuse" OR "gender-based violence" OR "GBV".
Se	arch strategy	#1 AND #2 NOT #3

https://doi.org/10.1371/journal.pone.0242781.t001

article, controlled study, cross-sectional study(ies), major clinical study, prevalence, priority journal, questionnaire and statistic and numerical data, as they were not considered relevant to this analysis.

We applied descriptive statistical analysis using frequencies for document types, subject categories, languages, number of publications per year, number of citations per year, journal name(s), author name(s), author affiliation(s), countries, publication title(s) and keywords. The number of citations per publication (CPP) was expressed by mean and standard deviation. For this analysis, the software G-Stat version 2 (GlaxoSmithKline S. A., Madrid, Spain) was used. The graphs were created using Microsoft Excel 2016.

Results

The total number of publications analysed in this study was 1791 for the period of 1992–2019. No records were obtained before 1992.

Document type, subject categories and language of publication

As regards the document type, the majority were articles (n = 1,376; 76.83%), followed by reviews (n = 170; 9.49%). The number of letters (n = 66; 3.69%), notes (n = 66; 3.69%) and editorials (n = 56; 3.13%) was below 100. Finally, other document types such as short surveys (n = 18; 1.01%), conference papers (n = 15; 0.84%), book chapters (n = 11; 0.61%), books (n = 9; 0.50%) or *errata* (n = 4; 0.22%) amounted to less than 20 publications.

Table 2 shows the distribution of the subject categories. The thematic area with the highest percentage of documents was "*Medicine*" (58.91%), followed by "*Nursing*" (38.86%). These, together with "*Social sciences*" (7.98%) and "*Psychology*" (6.20%), were the only subject areas which exceeded 100 documents. The other categories were less common in the Scopus database.

As regards the language of publication, the situation is clear (Fig 1), with English (93.41%) the commonest language of publication, followed by Spanish (2.12%), French (1.17%) and Italian (1.17%). Fig 1 also specifies the less popular languages included in the category "Others" (4.41%).

Trends of publications and citations

As shown in Fig 2, the first article published on this topic dates from 1992. The maximum number of annual publications appears in 2019, with a total of 213. From 2004 onwards, the number of publications rises exponentially, with an R^2 coefficient close to 0.89 (p < 0.0001). This trend, however, is interrupted for two years (2016 and 2017), in which the number of publications was lower than expected.

Table 2. Subject categories focusing on workplace violence in healthcare personnel (1992-2019).

Subject area	Frequencies (n)	Percentages (%)
Medicine	1,055	58.91%
Nursing	696	38.86%
Social sciences	143	7.98%
Psychology	111	6.20%
Business, management and accounting	36	2.01%
Environmental science	30	1.68%
Health professions	30	1.68%
Biochemistry, genetics and molecular biology	29	1.62%
Pharmacology, toxicology and pharmaceutics	22	1.23%
Engineering	20	1.12%
Agricultural and biological sciences	15	0.84%
Multidisciplinary	14	0.78%
Arts and humanities	13	0.73%
Economics, econometrics and finance	8	0.45%
Neuroscience	8	0.45%
Computer science	5	0.28%
Immunology and microbiology	5	0.28%
Chemical engineering	4	0.22%
Dentistry	4	0.22%
Decision sciences	2	0.11%
Mathematics	2	0.11%
Veterinary	1	0.06%

https://doi.org/10.1371/journal.pone.0242781.t002

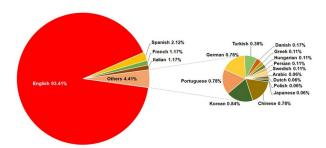


Fig 1. Language of publications on workplace violence in healthcare personnel (1992-2019).

https://doi.org/10.1371/journal.pone.0242781.g001

In addition, documents began to be cited in 1995 and the trend in the number of annual citations increased after this year (R^2 coefficient = 0.73; p < 0.0001). Until 2002, the citations on this topic did not exceed one hundred citations per year. From 2003 (n = 148) and 2004 (n = 150) onwards, there was a considerable rise in the number of citations each year, reaching a peak in 2019 (n = 4,198).

Most active journals

The top-10 most active journals publishing on this topic from 1992 to 2019 are shown in Table 3. Journal of Nursing Management (n = 34), Journal of Clinical Nursing (n = 33), WORK —A Journal of Prevention Assessment & Rehabilitation (n = 31) and Workplace Health & Safety (n = 30) were the only journals which equalled or exceeded a total of 30 documents. In fact, the first two journals belong to the first quartile (Q1 JCR and SJR in 2018) and the last two to the fourth quartile (Q4 JCR in 2018) and second quartile (Q2 SJR in 2018). In general terms, the top-10 journals had high quartiles and IF values. The highest IF belongs to Lancet with 59.102 (2018 JCR) and 15.87 (2018 SJR).

In addition, *International Journal of Nursing Studies* received the most citations (n = 832) and had the highest number of CPP (48.94). As can be seen, seven of the ten journals were in the category "*Nursing*".

Analysis of authors and papers

The 1791 publications were written by a total of 40,235 different authors. Of the top-10 authors mainly publishing articles, 6 came from the United States and 3 from Australia (Table 4). D. M. Gates was the author with the largest number of publications (21 records), with 9 as the first author. D. Jackson was the most-cited author with 807 citations and average of 57.64 CPP, and was the first author of 4 publications from a total of 14.

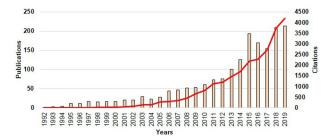


Fig 2. Trends of publications and citations on workplace violence in healthcare personnel (1992–2019). The graph shows annual publications (orange columns) and citations (red line).

https://doi.org/10.1371/journal.pone.0242781.g002

Table 3. Top-10 journals with the largest number of publications related to workplace violence in healthcare personnel (1992-2019).

Journals	Categories	Number of documents (percentages)	Citations	СРР	Quartile JCR	2018 Journal Impact Factor in JCR	Quartile SJR	2018 Journal Impact Factor in SJR
Journal of Nursing Management	Nursing	34 (1.90%)	708	20.82	Q1	2.386	Q1	1.07
Journal of Clinical Nursing	Nursing	33 (1.84%)	776	23.52	Q1	1.757	Q1	0.77
WORK—A Journal of Prevention Assessment & Rehabilitation	Public, environmental & occupational health	31 (1.73%)	284	9.16	Q4	1.009	Q2	0.53
Workplace Health & Safety	Nursing	30 (1.68%)	179	5.97	Q4	0.922	Q2	0.34
BMJ Open	Medicine, general & internal	22 (1.23%)	242	11.00	Q2	2.376	Q1	1.32
Journal of Emergency Nursing	Emergency medicine / Nursing	21 (1.17%)	311	14.81	Q3 / Q2	1.489	Q2	0.33
Journal of Nursing Administration	Nursing	21 (1.17%)	422	20.10	Q3	1.206	Q1	0.66
Lancet	Medicine, general & internal	20 (1.12%)	270	13.50	Q1	59.102	Q1	15.87
Journal of Advanced Nursing	Nursing	19 (1.06%)	811	42.68	Q1	2.376	Q1	1.01
International Journal of Nursing Studies	Nursing	17 (0.95%)	832	48.94	Q1	3.570	Q1	1.56

CPP, citation per publication; JCR, Journal Citation Reports; SJR, SCImago Journal Rank.

https://doi.org/10.1371/journal.pone.0242781.t003

The results of the co-citation map are shown in Fig 3. Of 40,235 authors, 896 met the threshold, using 20 as minimum number of citations of an author. Each node represents an author, and its size indicates the number of times the author was referenced in the documents. A link between two nodes indicates a co-citation relationship. Each link has a strength: the thicker the link, the greater the strength of this relationship. The nodes are also grouped according to similarity.

Table 4. Top-10 authors with the largest number of publications related to workplace violence in healthcare personnel (1992–2019).

Rank	Author	Country	Institution	Number of publications	First	Last	Other	Single author	Number of citations	CPP
1	D. M. Gates	United States	University of Cincinnati	21	9	1	9	2	587	27.95
2	G. L. Gillespie	United States	University of Cincinnati	15	10	0	5	0	614	40.93
3	M. Hutchinson	Australia	Southern Cross University	14	11	0	2	1	591	42.21
4	D. Jackson	Australia	University of Technology Sydney	14	4	4	6	0	807	57.64
5	M. J. Boyle	Australia	Griffith University	13	6	1	5	1	171	13.15
6	S. G. Gerberich	United States	University of Minnesota	12	2	1	8	1	658	54.83
7	J. A. Lipscomb	United States	University of Maryland	12	0	8	4	0	140	11.67
8	J. E. Arnetz	United States	Michigan State University	11	9	1	1	0	286	26.00
9	P. M. McGovern	United States	University of Minnesota	11	0	1	10	0	620	56.36
10	H. H. Wang	Taiwan	Kaohsiung Medical University	10	0	3	7	0	46	4.60

https://doi.org/10.1371/journal.pone.0242781.t004

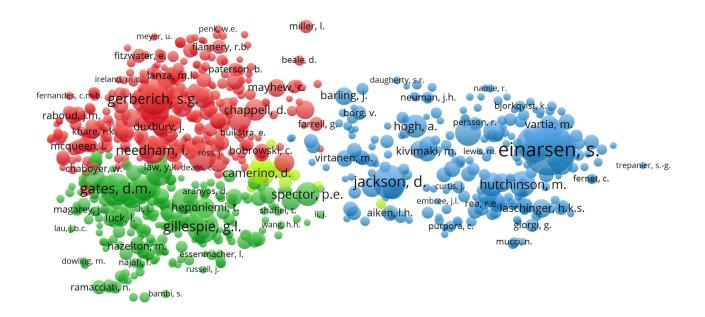




Fig 3. Co-citation map based on cited authors (1992-2019).

https://doi.org/10.1371/journal.pone.0242781.g003

The co-citation map illustrates four different clusters, where each cluster represents a field of this topic: a green cluster (upper left), a red cluster (bottom left), a yellow cluster (in the middle) and a blue cluster (right). The yellow cluster overlaps more with the other clusters. Based on the examination of the titles of all individual papers in the four clusters, a suitable marker was assigned to each of them. The green cluster mainly symbolises violence in health-care professionals working in emergency department; the red cluster represents publications mainly about nurses; the yellow cluster consists of the European NEXT Study [32], which investigated the working conditions and career prospects of nursing staff in ten European countries; and finally, publications in the blue cluster focused especially on bullying and harassment in the workplace in healthcare organisations.

Table 5 shows the top-10 papers according to the number of citations. The average number of citations was 242.6. Only 3 articles were cited more than 300 times. There were 6 different countries of origin, 9 different journals and 7 different fields in this selection. The vast majority (n = 8) of these articles were published between 2000 and 2010.

Most influential institutions and countries

The University of Cincinnati leads the ranking of the most influential institutions in Scopus in terms of the number of documents (n = 30), closely followed by Monash University (n = 28). In the same way, the institution which obtained the most citations on this topic is the University of Cincinnati (n = 1,111), followed by Western Sydney University (n = 910). Nearly all the top-10 institutions were universities (Table 6).

All in all, the publications on workplace violence in healthcare personnel originate from 85 different countries. Fig 4 shows the worldwide distribution of the contributing countries. Thus, United States produced by far the most publications (n = 549); Australia (n = 183) and

Table 5. Top-10 most commonly-cited papers related to workplace violence in healthcare personnel research (1992–2019).

Rank	Article title	Author/s	Affiliation	Journal name (JCR Impact Factor 2018)	Published year	Times cited	Field	Field- Weighted Citation Impact
l	Workplace bullying in NHS community trust: Staff questionnaire survey	L. Quine	University of Kent, United Kingdom	British Medical Journal	1999	344	Medicine	7.89
}	Workplace bullying and the risk of cardiovascular disease and depression	M. Kivimäki et al.	University of Helsinki, Finland	Occupational and Environmental Medicine	2003	332	Public Health, environmental and occupational health / Medicine	5.96
	An epidemiological study of the magnitude and consequences of work related violence: The Minnesota Nurses' Study	S. G. Gerberich et al.	University of Minnesota, United States	Occupational and Environmental Medicine	2004	304	Public Health, environmental and occupational health / Medicine	4.08
	Who would want to be a nurse? Violence in the workplace—A factor in recruitment and retention	D. Jackson et al.	University of Western Sydney, Australia	Journal of Nursing Management	2002	235	Leadership and management / Nursing	11.78
	Behind closed doors: in-home workers' experience of sexual harassment and workplace violence	J. Barling et al.	Queen's University, Canada	Journal of Occupational Health Psychology	2001	227	Health professions / Psychology	3.57
	Workplace bullying in nurses	L. Quine	University of Kent, United Kingdom	Journal of Health Psychology	2001	211	Psychology / Applied psychology	0.87
	Violence toward nurses, the work environment, and patient outcomes	M. Roche et al.	University of Technology Sydney, Australia	Journal of Nursing Scholarship	2010	206	Nursing	13.14
	Violence against nurses and its impact on stress and productivity	D. M. Gates et al.	University of Cincinnati, United States	Nursing Economics	2011	193	Leadership and management / Nursing	13.63
	Work-related factors and violence among nursing staff in the European NEXT study: A longitudinal cohort study	D. Camerino et al.	University of Milan, Italy	International Journal of Nursing Studies	2008	190	Nursing	10.04
0	Scoping workplace aggression in nursing: Findings from an Australian study	G.A. Farrell et al.	La Trobe University, Australia	Journal of Advanced Nursing	2006	184	Nursing	5.79

JCR, Journal Citation Reports; Field-weighted citation impact shows how well this document is cited when compared to similar documents. A value greater than 1.00 means the document is more cited than expected.

https://doi.org/10.1371/journal.pone.0242781.t005

Table 6. Top-10 most influential institutions publishing on workplace violence in healthcare personnel (1992-2019).

Rank	Institutions	Countries	Number of documents	Citations
1	University of Cincinnati	United States	30	1111
2	Monash University	Australia	28	492
3	Harbin Medical University	China	20	320
4	Western Sydney University	Australia	19	910
5	University of Queensland	Australia	18	294
6	Southern Cross University	Australia	17	391
7	Karolinska Institutet	Sweden	17	348
8	National Institute for Occupational Safety and Health	United States	16	406
9	Harvard Medical School	United States	16	142
10	University of Newcastle	Australia	15	326

https://doi.org/10.1371/journal.pone.0242781.t006

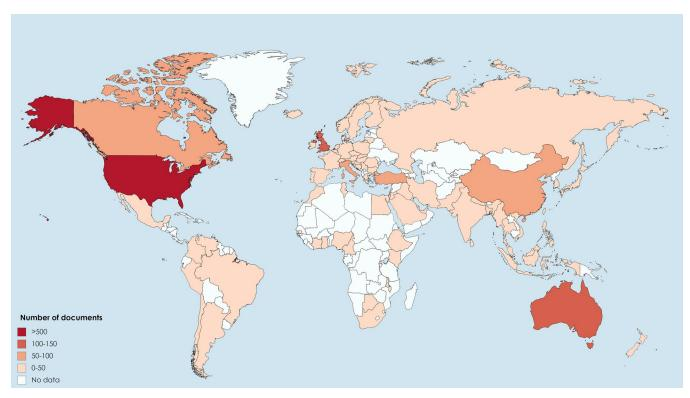


Fig 4. Worldwide distribution of publications on workplace violence in healthcare personnel (1992-2019).

https://doi.org/10.1371/journal.pone.0242781.g004

United Kingdom (n = 110) produced between 100 and 150 publications; 4 countries (4.70%; in decreasing order: Canada, China, Italy and Turkey) produced between 50 and 100 publications and 78 countries (91.76%) produced 50 or less documents. Similarly, documents from United States obtained the most citations (n = 8,068).

It should be noted that Fig 5 illustrated keywords such as "human/s" (16.43%), "workplace violence" (5.44%), "female" (5.06%) and "male" (4.79%), which were the most repeated words



 $Fig \ 5. \ Word \ cloud \ of \ global \ research \ keywords \ about \ workplace \ violence \ in \ healthcare \ personnel \ (1992-2019).$

https://doi.org/10.1371/journal.pone.0242781.g005

in publications. It is worth noting that the term "human/s" was probably used to differentiate from animal research, rather than because of significance to the topic. Furthermore, it is not surprising that terms like "workplace violence" (together or separately), "bullying", "emergency service", "aggression" or "health care personnel" were present in this topic.

Discussion

The increase or decrease in the number of scientific publications indicate the speed of scientific/technological development [33]. The present study shows the growth in documents published worldwide on workplace violence in health professionals between 1992 and 2019. This growth in publications may means this research area is being of continuous concern [34]. In the same way, the increasing citation trend in this field further show how workplace violence committed by patients or visitors is present towards health workers globally [35]. Furthermore, the majority of document type published was journal articles, because articles are used as a popular means to advance the development of a specific knowledge in a research area [36]. In addition, new articles and numerous citations may be related to the importance of an issue to the general public and publication policy [37, 38].

Numerous publications have tended to focus on nurses, physicians or emergency medical service personnel [39–42]. This fact might explain the commonest subject category of documents on workplace violence in health professionals was, by far, medicine, followed by nursing. A range of 8–38% of healthcare workers worldwide reported some manners of violence at some point in their careers [14]. Nevertheless, a recent systematic review and meta-analysis reported a 61.9%, being nurses (59.2%) and physicians (56.8%) were more often the target of workplace violence than other healthcare professionals (44.4%) [35].

As regards countries, United States is clearly the most productive country in terms of document output about this topic, followed by Australia and United Kingdom. In the same manner, University of Cincinnati of United States and Monash University of Australia are the two leading institutions, followed by Harbin Medical University of China and Western Sydney University of Australia. These results are in line with the prevalence of workplace violence in health personnel in Australia (70.9%), North America (67.3%), Asia (64.9%), Africa (59.2%) and Europe (48.1%) [35]. Therefore, it is likely that institutions in these countries want to understand this phenomenon especially, try to study its implications for the quality of care and the well-being of the workers and determine preventive and punitive measures that should be employed to diminish the occurrence of workplace violence in health professionals [43]. Other possible reason might be the traditional culture difference, funding input, and economic level. Another possible reason is that while the Scopus database is comprehensive, some journals published from other east regions are not indexed in Scopus. Furthermore, as most scientific literature is published in English, some non-native English-speaking researchers might not produce high quality papers due to the language problem to some extent. These thoughts might explain the low productivity from east countries. In the same way, the majority of top-10 authors were from United States or Australia. As found in other research areas, collaborative regions, institutions and authors ten to be geographically correlated [44]. Moreover, the results of co-citation analysis of highly-cited authors showed clearly four distinct clusters, which represented a subfield of this research area. These results support the idea of a high number of co-citations in published material indicates a closer relationship among the authors within the same subfield and an opportunity for future collaboration [45]. In addition, the goal of workplace violence risk assessment is not only to predict violence, but instead to identify and prioritize concerning aspects of a given scenario and translate findings into management strategies [46].

Bibliometrics analysis is based on the utilization of different measures/indicators [47], such as the ISI Impact Factor [48] by JCR [49] or the SJR [50] by SCImago Journal and Country Rank (SJC) [51]. In that sense, at least half of top-10 scientific journals which focus on workplace violence in healthcare personnel were in the highest quartile score (Q1) both JCR and SJR. Although these impact factors have been used to evaluate the quality of scientific material published in journals [52], its score has been questioned [53]. It is essential that last decades has seen an increasing number of documents globally of this field of research, due to authorities and general population have attested to significant worry at this public health problem [54]. Therefore, researchers prefer publish studies in high impact journals and gain visibility [55]. For its part, the first two top-10 papers most cited were published in 1995 and 1999, respectively. The publication more recent in this top was published in 2011. It should be noted that the times of citation in a document is highly correlated with the date of that publication, being older publications sometimes more cited than newer publications [56, 57]. For its part, most active journals publishing on workplace violence in healthcare personnel were nursing journals. This could be because nurses have more opportunities to deal with patients and their families than physicians do in day-to-day clinical encounters. Therefore, this places frontline this healthcare provider group at an especially high risk of workplace violence [54].

Nowadays, the language that most researchers who read and publish is English [58, 59]. This finding was in line in present study because English was the commonest language of publication. This is due to articles were more visible and cite by the scientific community and are accessible to a larger audience [60].

At last, the world cloud showed the most common keywords was clearly "human/s". It is essential to highlight that this keyword could be used as a heuristic that the document was about clinical research [61].

As regards the limitations of this study, it should be noted that there may be studies of workplace violence in health professionals that have been published in other databases and that not all published records have the same proportion of scientific knowledge.

Overall, the present manuscript adds to the literature by elucidating the growing concern of this public health problem. This study can help potential researchers to quickly understand work-place violence against healthcare professionals globally. It also can provide useful information for relevant research in terms of identifying the research trends and potential collaborators. Additionally, this study can help policy makers improve policy making to prevent workplace violence.

Conclusions

From 1992 to 2019, worldwide research into the published literature on workplace violence in healthcare personnel has grown steadily year by year, both in the number of documents and the number of citations. In this scientific literature, English is the predominant language, the journal article is the most popular format and the most frequent subject category is "*Medicine*". In addition, the University of Cincinnati (United States) was the institution (and country) with the highest number of publications, with D. M. Gates heading the list of the top authors. *Journal of Nursing Management* was the favourite journal for publishing and the commonest keyword was "*human/s*".

Supporting information

S1 Dataset. Research data about workplace violence in healthcare personnel using the Scopus database.

(RAR)

Acknowledgments

We would also like to thank F. Escalante for their support of us throughout this study.

Author Contributions

Conceptualization: Jesús Cebrino, Silvia Portero de la Cruz.

Data curation: Jesús Cebrino, Silvia Portero de la Cruz.

Formal analysis: Jesús Cebrino, Silvia Portero de la Cruz.

Investigation: Jesús Cebrino, Silvia Portero de la Cruz.

Methodology: Jesús Cebrino, Silvia Portero de la Cruz.

Project administration: Jesús Cebrino, Silvia Portero de la Cruz.

Resources: Jesús Cebrino, Silvia Portero de la Cruz.

Software: Jesús Cebrino, Silvia Portero de la Cruz.

Supervision: Jesús Cebrino.

Validation: Jesús Cebrino, Silvia Portero de la Cruz.

Visualization: Jesús Cebrino, Silvia Portero de la Cruz.

Writing - original draft: Jesús Cebrino, Silvia Portero de la Cruz.

Writing - review & editing: Jesús Cebrino, Silvia Portero de la Cruz.

References

- Ronzano F, Saggion H. Knowledge extraction and modeling from scientific publications. In: González-Beltrán A, Osborne F, Peroni S, editors. Semantics, Analytics, Visualization. Enhancing Scholarly Data. Cham: Springer International Publishing; 2016. p. 11–25. https://doi.org/10.1007/978-3-319-53637-8_2
- Pinar T, Acikel C, Pinar G, Karabulut E, Saygun M, Bariskin E, et al. Workplace violence in the health sector in Turkey: a national study. J Interpers Violence. 2017; 32(15):2345–65, https://doi.org/10.1177/0886260515591976 PMID: 26124224
- Ali-Jadoo SA, Torun P, Dastan I, Al-Samarrai M. Impact of conflict related and workplace related violence on job satisfaction among physicians from Iraq—a descriptive cross-sectional multi centre study. Jidhealth [Internet]. 2018 [cited 2020 Feb 14]; 1(1):14–22. Available from: https://www.jidhealth.com/index.php/jidhealth/article/view/4
- 4. Organisation for Economic Co-operation and Development (OECD) Health Policy Studies. Health Workforce Policies in OECD Countries: Right Jobs, right Skills, right Places [Internet]. Organisation for Economic Co-operation and Development 2016 [cited 2020 Feb 14]. Available from: https://read.oecd-ilibrary.org/social-issues-migration-health/health-workforce-policies-in-oecd-countries 9789264239517-en#page1
- National Institute for Occupational Safety and Health (NIOSH): Violence: occupational hazards in hospitals [Internet]. National Institute for Occupational Safety and Health 2002 [cited 2020 Feb 14]. Available from: http://www.cdc.gov/niosh/docs/2002-101/pdfs/2002-101.pdf
- Lafta RK, Falah N. Violence against health-care workers in a conflict affected city. Med Confl Surviv. 2019; 35(1):65–79. https://doi.org/10.1080/13623699.2018.1540095 PMID: 30406677
- Li W, Zhao Y. Bibliometric analysis of global environmental assessment research in a 20-year period. Environ Impact Assess Rev. 2015; 50:158–66. https://doi.org/10.1016/j.eiar.2014.09.012
- Lanctôt N, Guay S. The aftermath of workplace violence among healthcare workers: A systematic literature review of the consequences. Aggress Violent Behav. 2014; 19(5):492–501. https://doi.org/10.1016/j.avb.2014.07.010
- Shi L, Wang L, Jia X, Li Z, Mu H, Liu X, et al. Prevalence and correlates of symptoms of post-traumatic stress disorder among Chinese healthcare workers exposed to physical violence: A cross-sectional study. BMJ Open. 2017; 7:e016810. https://doi.org/10.1136/bmjopen-2017-016810 PMID: 28765135

- Jaradat Y, Nielsen MB, Kristensen P, Nijem K, Bjertness E, Stigum H, et al. Workplace aggression, psychological distress, and job satisfaction among Palestinian nurses: A cross-sectional study. Appl Nurs Res. 2016; 32:190–8. https://doi.org/10.1016/j.apnr.2016.07.014 PMID: 27969027
- Zafar W, Khan UR, Siddiqui SA, Jamali S, Razzak JA. Workplace violence and self-reported psychological health: coping with post-traumatic stress, mental distress, and burnout among physicians working in the emergency departments compared to other specialties in Pakistan. J Emerg Med. 2016; 50 (1):167–77. https://doi.org/10.1016/j.jemermed.2015.02.049 PMID: 26412103
- Tang N, Thomson LE. Workplace violence in Chinese hospitals: the effects of healthcare disturbance on the psychological well-being of Chinese healthcare workers. Int J Environ Res Public Health. 2019; 16(19):3687. https://doi.org/10.3390/ijerph16193687 PMID: 31575019
- Alameddine M, Mourad Y, Dimassi H. A national study on nurses' exposure to occupational violence in Lebanon: Prevalence, consequences and associated Factors. PLoS One. 2015; 10(9):e0137105. https://doi.org/10.1371/journal.pone.0137105 PMID: 26355686
- 14. World Health Organization. Violence and Injury Prevention 2018: Violence against health workers [Internet]. World Health Organization 2018 [cited 2020 Feb 14]. Available from: http://www.who.int/violence_injury_prevention/violence/workplace/en/
- Schmidt KH, Diestel S. Are emotional labour strategies by nurses associated with psychological costs? A cross-sectional survey. Int J Nurs Stud. 2014; 51(11):1450–61. https://doi.org/10.1016/j.ijnurstu.2014.03.003 PMID: 24685111
- Sumner SA, Mercy JA, Dahlberg LL, Hillis SD, Klevens J, Houry D. Violence in the United States: Status, challenges, and opportunities. JAMA. 2015; 314(5):478–88. https://doi.org/10.1001/jama.2015. 8371 PMID: 26241599
- Phillips JP. Workplace violence against health care workers in the United States. N Engl J Med. 2016; 374:1661–9. https://doi.org/10.1056/NEJMra1501998 PMID: 27119238
- Agarwal A, Durairajanayagam D, Tatagari S, Esteves SC, Harlev A, Henkel R, et al. Bibliometrics: Tracking research impact by selecting the appropriate metrics. Asian J Androl. 2016; 18(2):296–309. https://doi.org/10.4103/1008-682X.171582 PMID: 26806079
- Courtioux P, Métivier F, Reberioux A. Scientific competition between countries: Did China get what it paid for? HAL Archives-ouvertes [Internet] 2019 [cited 2020 Sept 28]. Available from: https://halshs.archives-ouvertes.fr/halshs-02307534/document
- Xie Y, Ji L, Zhang B, Huang G. Evolution of the scientific literature on input—output analysis: A bibliometric analysis of 1990–2017. Sustainability. 2018; 10(9):3135. https://doi.org/10.3390/su10093135
- 21. Gall M, Nguyen KH, Cutter SL. Integrated research on disaster risk: is it really integrated? Int J Disaster Risk Reduct. 2015; 12:255–67. https://doi.org/10.1016/j.ijdrr.2015.01.010
- 22. Khiste GP, Paithankar RR. Analysis of bibliometric term in Scopus. IJLSIM. 2017; 3(3):81-8.
- Zanjirchi SM, Abrishami MR, Jalilian N. Four decades of fuzzy sets theory in operations management: application of life-cycle, bibliometrics and content analysis. Scientometrics. 2019; 119:1289–309. https://doi.org/10.1007/s11192-019-03077-0
- Bar-Ilan J, Levene M, Lin A. Some measures for comparing citation databases. J Informetr. 2007; 1:26–34. https://doi.org/10.1016/j.joi.2006.08.001
- Burnham JF. Scopus database: A review. Biomed Digit Libr. 2006; 3:1. https://doi.org/10.1186/1742-5581-3-1 PMID: 16522216
- Jenkins D. Scopus—A large abstract and citation database for research [Internet]. 2017 [cited 2020 Oct
 Available from: http://www.open.ac.uk/blogs/the_orb/?p=2062
- 27. Elsevier Solutions: The largest database of peer-reviewed literature-Scopus [Internet]. Elsevier Solutions 2020 [cited 2020 Feb 17]. Available from: https://www.elsevier.com/solutions/scopus
- Kolle SR, Shettar I, Vijay-Kumar M, Parmeshwar GS. Publication trends in literature on eBooks: A Scopus based bibliometric analysis. Collection and Curation. 2018; 37(3):119–27. https://doi.org/10.1108/CC-07-2017-0027
- Emmer A. GLOFs in the WOS: Bibliometrics, geographies and global trends of research on glacial lake outburst floods (Web of Science, 1979–2016). Nat Hazards Earth Syst Sci. 2018; 18(3):813–27. https:// doi.org/10.5194/nhess-18-813-2018
- **30.** van-Eck NJ, Waltman L. Software survey: VOSviewer, a computer program for bibliometric mapping. Scientometrics. 2010; 84:523–38. https://doi.org/10.1007/s11192-009-0146-3 PMID: 20585380
- **31.** White HD, Griffith BC. Author cocitation: A literature measure of intellectual structure. J Am Soc Inf Sci. 1981; 32(3):163–71.
- Camerino D, Estryn-Behar M, Conway PM, van-Der-Heijden BIJM, Hasselhorn HM. Work-related factors and violence among nursing staff in the European NEXT study: a longitudinal cohort

- study. Int J Nurs Stud. 2008; 45(1):35–50. https://doi.org/10.1016/j.ijnurstu.2007.01.013 PMID: 17362960
- Campani M, Vaglio R. A simple interpretation of the growth of scientific/technological research impact leading to hype-type evolution curves. Scientometrics. 2015; 103:75–83. https://doi.org/10.1007/s11192-015-1533-6
- Pourshaikhian M, Gorji HA, Aryankhesal A, Khorasani-Zavareh D, Barati A. A systematic literature review: workplace violence against emergency medical services personnel. Arch Trauma Res. 2016; 5 (1):e28734. https://doi.org/10.5812/atr.28734 PMID: 27169096
- Liu J, Gan Y, Jiang H, Li L, Dwyer R, Lu K, et al. Prevalence of workplace violence against healthcare workers: A systematic review and meta-analysis. Occup Environ Med. 2019; 76:927–37. http://doi.org/ 10.1136/oemed-2019-105849 PMID: 31611310
- Pfeffer J. A modest proposal: How we might change the process and product of managerial research. AMJ. 2007; 50(6):1334–45. https://doi.org/10.5465/amj.2007.28166117
- Schmidt A, Ivanova A, Schäfer MS. Media attention for climate change around the world: A comparative analysis of newspaper coverage in 27 countries. Global Environ Chang. 2013; 23(5):1233–48. https://doi.org/10.1016/j.gloenvcha.2013.07.020
- Schweinsberg S, Darcy S, Cheng M. The agenda setting power of news media in framing the future role
 of tourism in protected areas. Tour Manag. 2017; 62:241–52. https://doi.org/10.1016/j.tourman.2017.04.011
- 39. Talas MS, Kocaöz S, Akgüç S. A survey of violence against staff working in the emergency department in Ankara, Turkey. Asian Nurs Res. 2011; 5(4):197–203. https://doi.org/10.1016/j.anr.2011.11.001 PMID: 25030520
- Kitaneh M, Hamdan M. Workplace violence against physicians and nurses in Palestinian public hospitals: a cross-sectional study. BMC Health Serv Res. 2012; 12:469. https://doi.org/10.1186/1472-6963-12-469 PMID: 23256893
- Bernaldo-de-Quirós M, Piccini AT, Gómez MM, Cerdeira JC. Psychological consequences of aggression in pre-hospital emergency care: cross-sectional survey. Int J Nurs Stud. 2015; 52(1):260–70. https://doi.org/10.1016/j.ijnurstu.2014.05.011 PMID: 24947754
- **42.** Edward KL, Stephenson J, Ousey K, Lui S, Warelow P, Giandinoto JA. A systematic review and metaanalysis of factors that relate to aggression perpetrated against nurses by patients/relatives or staff. J Clin Nurs. 2016; 25(3–4):289–99. https://doi.org/10.1111/jocn.13019 PMID: 26507792
- 43. Warshawski S, Amit Aharon A, Itzhaki M. It takes two to tango: public attitudes toward prevention of workplace violence against health care staff: A mixed-methods study. J Interpers Violence. 2019. https://doi.org/10.1177/0886260519846865 PMID: 31046535
- **44.** Zheng T, Wang J, Wang Q, Nie C, Shi Z, Wang X, et al. A bibliometric analysis of micro/nano-bubble related research: current trends, present application, and future prospects. Scientometrics. 2016; 109:53–71. https://doi.org/10.1007/s11192-016-2004-4
- 45. Wang B, Pan SY, Ke RY, Wang K, Wei YM. An overview of climate change vulnerability: a bibliometric analysis based on Web of Science database. Nat Hazards. 2014; 74:1649–66. https://doi.org/10.1007/s11069-014-1260-v
- 46. Saragoza P, White SG. Workplace violence: Practical considerations for mental health professionals in consultation, assessment, and management of risk. Psychiatr Clin N Am. 2016; 39(4):599–610. https://doi.org/10.1016/j.psc.2016.07.007
- Aledo JA, Gámez JA, Molina D, Rosete A. Consensus-based journal rankings: A complementary tool for bibliometric evaluation. J Assoc Inf Sci Technol. 2018; 69(7):936–48. https://doi.org/10.1002/asi.24040
- Garfield E. The history and meaning of the journal impact factor. JAMA. 2006; 295(1):90–3. https://doi. org/10.1001/jama.295.1.90 PMID: 16391221
- **49.** Journal Citation Reports [Internet]. Journal Citation Reports 2020 [cited 2020 Feb 23]. Available from: https://icr.incites.thomsonreuters.com/
- 50. Guerrero-Bote VP, Moya-Anegón F. A further step forward in measuring journals' scientific prestige: The SJR2 indicator. J Informetr. 2012; 6(4):674–88. https://doi.org/10.1016/j.joi.2012.07.001
- 51. SCImago Journal and Country Rank [Internet]. SCImago Journal and Country Rank 2020 [cited 2020 Feb 23]. Available from: http://www.scimagojr.com/journalrank.php
- Smith R. Beware the tyranny of impact factors. J Bone Jt Surg. 2008; 90(2):125–6. https://doi.org/10. 1302/0301-620X.90B2.20258 PMID: 18256074
- Alberts B. Impact factor distortions. Science. 2013; 340(6134):787. https://doi.org/10.1126/science. 1240319 PMID: 23687012

- 54. Cheung T, Lee PH, Yip PSF. Workplace violence toward physicians and nurses: prevalence and correlates in Macau. Int J Environ Res Public Health. 2017; 14(8):879. https://doi.org/10.3390/ijerph14080879 PMID: 28777333
- 55. Aistleitner M, Kapeller J, Steinerberger S. Citation Patterns in Economics and Beyond. Institute for New Economic Thinking. 2018; 85:1–24.
- Qiu H, Chen YF. Bibliometric analysis of biological invasions research. Scientometrics. 2009; 81:601– 10. https://doi.org/10.1007/s11192-008-2207-4
- Milfont TL, Page E. A bibliometric review of the first thirty years of the Journal of Environmental Psychology. J Environ Psychol. 2013; 4(2):195–216. https://doi.org/10.1080/21711976.2013.10773866
- **58.** Buela-Casal G. Evaluación de la calidad de los artículos y de las revistas científicas: Propuesta del factor de impacto ponderado y de un índice de calidad. Psicothema. 2003; 15(1):23–35.
- Curry MJ, Lillis T. Multilingual scholars and the imperative to publish in English: Negotiating interests, demands, and rewards. TESOL Q. 2004; 38(4):663–88. https://doi.org/10.2307/3588284
- Di-Bitetti MS, Ferreras JA. Publish (in English) or perish: The effect on citation rate of using languages other than English in scientific publications. Ambio. 2017; 46:121–7. https://doi.org/10.1007/s13280-016-0820-7 PMID: 27686730
- Ke Q. The citation disadvantage of clinical research. J Informetr. 2020; 14(1):100998. https://doi.org/10. 1016/j.joi.2019.100998