View Article Online View Journal

ChemComm

Accepted Manuscript

This article can be cited before page numbers have been issued, to do this please use: M. Hernández-Juárez, J. LOPEZ-SERRANO, P. González-Herrero, N. Rendon, E. Alvarez González, M. Paneque and A. Suárez, *Chem. Commun.*, 2018, DOI: 10.1039/C8CC00420J.



This is an Accepted Manuscript, which has been through the Royal Society of Chemistry peer review process and has been accepted for publication.

Accepted Manuscripts are published online shortly after acceptance, before technical editing, formatting and proof reading. Using this free service, authors can make their results available to the community, in citable form, before we publish the edited article. We will replace this Accepted Manuscript with the edited and formatted Advance Article as soon as it is available.

You can find more information about Accepted Manuscripts in the **author guidelines**.

Please note that technical editing may introduce minor changes to the text and/or graphics, which may alter content. The journal's standard <u>Terms & Conditions</u> and the ethical guidelines, outlined in our <u>author and reviewer resource centre</u>, still apply. In no event shall the Royal Society of Chemistry be held responsible for any errors or omissions in this Accepted Manuscript or any consequences arising from the use of any information it contains.



rsc.li/chemcomm

Published on 21 March 2018. Downloaded by Centro de Investigaciones Cientificas Isla de la Cartuja (CICIC) on 21/03/2018 10:32:18.



Hydrogenation of an Iridium-Coordinated Imidazol-2-ylidene Ligand Fragment

Received 00th January 20xx, Accepted 00th January 20xx

M. Hernández-Juárez,^a J. López-Serrano,^{a,*} P. González-Herrero,^b N. Rendón,^a E. Álvarez,^a M. Paneque,^{a,*} and A. Suárez^{a,*}

DOI: 10.1039/x0xx00000x

www.rsc.org/

An iridium complex featuring a metalated lutidine-derived CNP ligand reacts with KO^tBu to yield a dimeric species with the two metal centers bound to the opposite ligands through the CHN arms. Furthermore, reaction with H₂ in the presence of KO^tBu of the same iridium derivative produces the hydrogenation of the -CH=CH- imidazolylidene moiety of the complex. NMR spectroscopy monitoring of the latter reaction supports the initial formation of a dihydride iridium complex containing an imidazolylidene ligand fragment that is hydrogenated after prolonged reaction time.

Imidazolylidene (uNHC, Fig. 1) and imidazolidinylidene (sNHC) derivatives occupy a prominent place in the recent development of organometallic chemistry.¹ In fact, these Nheterocyclic carbene (NHCs) ligands have been shown to form strong bonds with most metals, and a large number of monodentate and (hetero)polytopic ligands incorporating carbene fragments have been synthetized. More importantly, the resulting complexes have been used in a range of relevant catalytic reactions including C-C and C-X couplings,² olefin metathesis,³ and hydrogenations.⁴ While it has been pointed out that differences in stereoelectronic effects of imidazolylidenes and imidazolidinylidenes are relatively small,⁵ for example sNHCs have only slightly lower Tolman Electronic Parameter (TEP) values and larger percent buried volumes than their uNHCs counterparts, they differ significantly in their metal-NHC bonding. Thus, both uNHC and sNHC are strong σ donors, whereas imidazolidinylidenes are also able to accept significant π -backdonation from electron-rich metal centers.^{1a,5} These electronic differences have been found to have a

profound impact in both the stoichiometric and catalytic reactivity of metal-NHC complexes. $^{\rm 2,3,6}$

An important aspect in homogeneous catalysis that is usually neglected resides in determining the stability and reactivity of the ancillary ligands. At this respect, the reactivity of metal-coordinated imidazolylidenes has been well documented with regard to the nucleophilic carbene carbon and the nitrogen-bound substituents.^{7,8} Moreover, as noncoordinated (free) carbenes, the -HC=CH- moiety of imidazolylidenes has been shown to exhibit a rich substitution chemistry.^{7a,9} However, by contrast, the reactivity of the -HC=CH- backbone of coordinated imidazolylidenes has been scarcely explored, with the significant exception of the socalled "abnormal reactivity" that involves the metalation of the carbene ligand at the C4 position.¹⁰

Fig. 1 General structures of imidazol-2-ylidene (*u*NHC) and imidazolidin-2-ylidene (*s*NHC) ligands.

While theoretical and experimental evidences have shown little delocalization of the π -electrons of the NCN fragment over the backbone C=C π -orbitals in free and coordinated uNHCs,^{1,5} the mainly olefinic character of the -HC=CH- moiety has only been briefly explored as an opportunity to modify uNHCs. For instance, Herrmann and coworkers have reported the addition of OsO₄ in the presence of pyridine to imidazolylidene metal complexes (M = Cr, W, Mo).¹¹ In addition, Danopoulos *et al.* have isolated a bimetallic complex containing an imidazolylidene ligand coordinated to iridium through the -HC=CH- olefinic fragment.¹²

Addition of hydrogen (i.e. hydrogenation) to a coordinated imidazolylidene ligand to yield an imidazolidinylidene metal species has been calculated to be thermodynamically favorable in a (uNHC)Ru complex.¹³ However, exposure to H₂ of a (uNHC)₂Pd complex produced Pd⁰ and imidazolidine

^a Instituto de Investigaciones Químicas (IIQ), Departamento de Química Inorgánica and Centro de Innovación en Química Avanzada (ORFEO-CINQA), CSIC and Universidad de Sevilla. Avda. Américo Vespucio 49, 41092, Sevilla (Spain).

E-mail: joaquin.lopez@iiq.csic.es, paneque@iiq.csic.es, andres.suarez@iiq.csic.es ^{b.} Departamento de Química Inorgánica. Facultad de Química, Universidad de Murcia. Apartado 4021, 30071, Murcia (Spain)

Electronic Supplementary Information (ESI) available: [Synthesis and characterization of complexes; NMR spectra of the reaction of **2** with H_2 ; NMR spectra of the reaction of **4** with D_2 ; control experiments involving complex **6**; X-ray diffraction analysis; DFT calculation details]. See DOI: 10.1039/x0xx00000x

DOI: 10.1039/C8CC00420J Journal Name

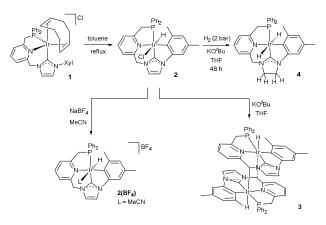
resulting from the full hydrogenation of the *u*NHC ligand.¹⁴ Also, as shown by Denk *et al.*, catalytic hydrogenation of stable imidazolylidenes to the corresponding aminals occurred without reduction of the olefinic backbone.¹⁵ Faller, Crabtree *et al.* have reported the ring hydrogenation of imidazolium salts with IrH₅(PPh₃)₂ leading to the formation of iridium complexes incorporating hydrogenated abnormal NHC ligands.¹⁶ In this communication, we describe the previously unobserved selective hydrogenation of the -HC=CH- backbone of a coordinated imidazolylidene fragment of an iridium complex based on a κ^4 -(P,N,C_{NHC},C_{aryl}) lutidine-derived ligand.

COMMUNICATION

Recently, we have reported the synthesis of new iridium complexes based on lutidine-derived NHC/phosphine (CNP) pincer ligands, as exemplified by the pentacoordinated diolefin derivative 1 (Scheme 1).¹⁷ As previously shown with protonresponsive lutidine-derived pincer complexes,18 reaction of this complex with base produces the selective deprotonation of the methylene CH₂P moiety.¹⁷ Interestingly, prolonged heating of complex 1 in toluene resulted in the activation of the ortho C-H bond of the xylyl group to yield derivative 2. The ¹H NMR spectrum of this complex showed a doublet signal at – 22.76 ppm with a small ${}^{2}J_{HP}$ coupling constant of 17.4 Hz, indicative of the cis arrangement of the hydride and phosphine ligands. However, a meaningful ¹³C{¹H} NMR spectrum could not be registered due to the poor solubility of the complex. Therefore, complex $2(BF_4)$, a soluble version of 2, was prepared by the reaction in MeCN of 2 with NaBF₄. With the exception of the signals caused by the MeCN ligand, the ¹H NMR spectrum of 2(BF₄) is analogous to that of 2, appearing the doublet signal corresponding to the hydride ligand at -20.62 ppm (${}^{2}J_{HP}$ = 18.0 Hz). In the ${}^{13}C\{{}^{1}H\}$ NMR spectrum of 2(BF₄), the signal of the carbenic carbon appears as a doublet at 172.3 ppm (J_{CP} = 108 Hz), and the resonance due to the Ir-C(xylyl) carbon is exhibited at 148.9 ppm (J_{CP} = 3 Hz). These data indicate a κ^4 -(P,N,C_{NHC},C_{aryl}) coordination mode for the lutidine-derived ligand in 2 and 2(BF₄), which was further confirmed by a single-crystal X-ray diffraction study of derivative 2 (Fig. 2, ‡).

Acid-base properties of methylene bridges of lutidinederived ligands are of relevance to the development of processes involving metal-ligand cooperation.¹⁸ Therefore, as previously done with complex 1, the reactivity of 2 towards bases was studied by the reaction with KO^tBu in THF furnishing the unusual formation of the poorly soluble dimeric species 3 in good yield (Scheme 1). The solid-state structure of 3, in which the two iridium centers are bound to the opposite ligands through the deprotonated CHN bridges, was resolved by a X-ray diffraction study (Fig. 2). In the ¹H NMR spectrum, complex 3 shows for the IrH hydrogens a doublet signal at -15.80 ppm with a small ${}^{2}J_{HP}$ coupling constant of 22.0 Hz, while the protons of the CH_2P bridges appear as two doublets of doublets at 4.21 (${}^{2}J_{HH}$ = 16.4 Hz, ${}^{2}J_{HP}$ = 10.0 Hz) and 2.86 (${}^{2}J_{HH}$ = 16.1 Hz, ${}^{2}J_{HP}$ = 10.9 Hz) and the methine CHN protons produce a doublet of doublets at 5.81 (${}^{3}J_{HP} = 6.1$ Hz, ${}^{4}J_{HH} = 3.1$ Hz). A pausible pathway for the formation of 3 involves deprotonation of **2** at the CH₂N arm,¹⁹ followed by a facile

dimerization process favored by the large planarity of the deprotonated Ir-CNP fragments. $^{\rm 20}$



Scheme 1 Synthesis of complexes 2, 2(BF₄), 3 and 4.

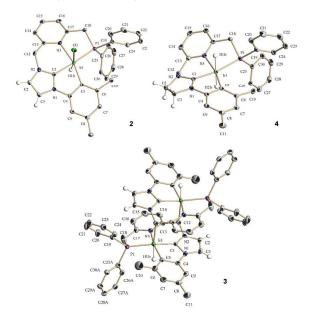


Fig. 2 ORTEP drawing at 30% ellipsoid probability of complexes **2**, **3** and **4**. Hydrogen atoms, except the hydride ligands and the NHC hydrogens, have been omitted for clarity.

Since we were interested in the generation of dihydride complexes for the preparation of hydrogenation catalysts, complex **2** was reacted with H₂ (1-2 bar) in the presence of KO^tBu (1 equiv) for 48 h producing the formation of dihydride complex **4**, which is sparingly soluble in THF and was isolated with 57% yield (Scheme 1). This complex unexpectedly features an imidazolidinylidene ligand fragment that indicates that the imidazolylidene moiety of **2** has been hydrogenated. The dihydrogen addition to the C=C double bond of the *u*NHC was readily deduced from the observation of new multiplet signals at 3.85 and 4.02 ppm (integrating to 2H each) in the ¹H NMR spectrum assignable to the -CH₂CH₂- linkage of the *s*NHC

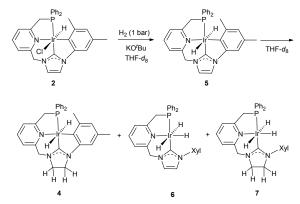
This journal is C The Royal Society of Chemistry 20xx

Published on 21 March 2018. Downloaded by Centro de Investigaciones Cientificas Isla de la Cartuja (CICIC) on 21/03/2018 10:32:18.

Journal Name

donor. The hydride ligands produce a doublet signal at -9.43 ppm (${}^{2}J_{HP}$ = 21.6 Hz; 2H). As expected from the comparison of the NMR properties of metal bound saturated and unsaturated NHCs,²¹ the ${}^{13}C{}^{1}H{}$ NMR signal of the C²(NHC) carbon is significantly shifted downfield with respect to complex **2(BF**₄), appearing as a doublet resonance at 213.4 ppm (J_{CP} = 112 Hz). The hydrogenation of the *u*NHC of **2** was further confirmed by a single crystal X-ray diffraction analysis of **4** (Fig. 2). Also of note, upon exposure of complex **4** to D₂ (3 bar), H/D exchange of the hydride ligands and the methylene protons of the CH₂P and CH₂N arms was observed.[‡]

Aiming to get information on the generation of complex **4**, the reaction of **2** with H₂ (1 bar) in the presence of KO^tBu (1 equiv) in THF- d_8 was monitored by NMR spectroscopy (Scheme 2). After 40 min, a new major species characterized in the ¹H NMR spectrum by a doublet signal at -9.39 ppm (²J_{HP} = 20.0 Hz; 2H) was observed, in line with the generation of the dihydride complex **5**, which formation likely involves a ligand-assisted activation of dihydrogen after deprotonation of the CH₂P or CH₂N arms of the lutidine-derived ligand.¹⁷⁻¹⁹ The ¹³C{¹H} NMR spectrum of **5** exhibits two doublet signals at 185.3 ppm (J_{CP} = 116 Hz) and 130.7 ppm (J_{CP} = 4 Hz), attributable to the C²(NHC) and Ir-C(xylyl) carbon atoms, respectively. Complex **5** was found only stable under H₂ atmosphere, since it readily losses hydrogen to yield the dimeric complex **3**.



Scheme 2 Products observed in the monitorization (NMR) of the reaction in $THF-d_8$ of complex **2** with H_2 in the presence of base.

After longer reaction time (48 h), transformation of **5** into **4** was observed in the ¹H NMR spectrum, along with the formation of minor amounts (<20% altogether) of other species. These include the previously characterized trihydride complex **6**¹⁷ (‡) and another species proposed to be a trihydride imidazolidinylidene complex, **7**, on the basis of the similarity of the pattern and chemical shifts of its hydride resonances to those of **6**. Diagnostic signals of the ¹H NMR spectrum of **7** include a doublet of doublets at –9.99 ppm (²J_{HP} = 18.3 Hz, ²J_{HH} = 5.1 Hz; 2H), partially overlapped with the signals for the apical hydride ligands of **6**, and a doublet of triplets at –19.94 ppm (²J_{HP} = 14.4 Hz, ²J_{HH} = 5.1 Hz; 1H) attributable to the meridional hydride ligand. In order to

determine whether complex **7** is formed after hydrogenation of the imidazolylidene fragment of **6** or by reaction of **4** with H₂, complex **6** was generated from the reaction of **1** with H₂ in the presence of KO^tBu in THF- d_8 and exposed to a H₂ atmosphere (4 bar) for 6 days. NMR analysis of the reaction did not show formation of complex **7**, suggesting that this derivative is formed by the demetalation of the aryl ligand of **4**. Furthermore, the participation of **6** in the hydrogenation of **5** was discarded since an increase in the rate of the reaction of **5** with H₂ to yield **4** in the presence of **6** (ratio **5**/**6** = 1.2) was not observed.[‡] Due to the low solubility of complexes **2** and **4** in common organic solvents and the low stability of derivative **5** in the absence of H₂ that impedes their isolation, detailed kinetic studies could not be carried out.

DOI: 10.1039/C8CC00420J

COMMUNICATION

DFT calculations (PBE0-D3, 6-31g(d,p)/SDD)²² show that hydrogenation of the imidazol-2-ylidene rings of both species **5** and **6** is thermodynamically favourable (ΔG^{THF}) by 14.3 and 11.8 kcal·mol⁻¹, respectively (Fig. 3). This result finds one precedent in the literature,¹³ in which DFT analysis revealed that hydrogenation of the C=C bond of N,N'-dimethylimidazol-2-ylidene is favourable by ca. 10 kcal·mol⁻¹ and the result is almost the same when the *u*NHC is bound to a metal fragment as a consequence of the predominant sigma donor character of the ligand. Accordingly, the different outcome of the reactions of **5** and **6** with hydrogen may be kinetic.

In an attempt to disclose a mechanistic pathway for the observed reactivity of $\mathbf{5}$ with H_2 , we turned to hydrogenation reactions mediated by catalysts incorporating lutidine-derived PNP and CNC pincers, which have been shown to proceed by two different mechanisms either involving ligand aromatization/dearomatization or a hydrogenolysis process in which ligand participation is not required.²³ These possibilities were examined computationally for the self-hydrogenation of 5 and the hydrogenation of 5 by 6, but the relatively high energy barriers (>30 kcal·mol⁻¹; see the ESI) found for the transfer of a hydride ligand to the olefinic bond of the imidazolylidene fragment suggest these results should be viewed with caution and further studies are required.

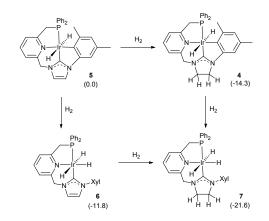


Fig. 3 Thermodynamics of hydrogenation reactions of **5** to **4** and **6**, and **4** and **6** to **7**. Data in parenthesis are free energy in THF (kcal·mol⁻¹).

Journal Name

COMMUNICATION

In summary, herein we report the synthesis of a new Ir complex incorporating a lutidine-derived κ^4 -(P,N,C_{NHC},C_{aryl})-CNP ligand. This derivative reacts with KO^tBu forming a dimeric species after deprotonation of the ligand CH₂N arm and, more interestingly, with H_2 producing the selective hydrogenation of the -CH=CH- olefinic bond of the imidazolylidene ligand fragment. The interest of this previously unobserved hydrogenation of a coordinated imidazolylidene to imidazolidinylidene expands beyond this system since it may result of relevance in relation to catalytic reactions in which complexes imidazolylidene metal serve as catalvtic hydrogenation precursors.

Financial support (FEDER contribution) from the Spanish MINECO (CTQ2015-69568-P, CTQ2016-80814-R and CTQ2016-81797-REDC) is gratefully acknowledged. M.H.J. thanks SECITI-DF for a postdoctoral fellowship, and CONACyT Mexico for postdoctoral funding (263719). The use of computational facilities of the Supercomputing Centre of Galicia (CESGA) and the Centro de Servicios de Informática y Redes de Comunicaciones (CSIRC, UGRGRID), Universidad de Granada (Spain) is gratefully acknowledged.

Conflicts of interest

There are no conflicts of interest to declare.

Notes and references

- ‡ See the ESI for details.
- a) N-Heterocyclic Carbenes: Effective Tools for Organometallic Synthesis, ed.: S. P. Nolan, Wiley-VCH, Weinheim, 2014; b) M. N. Hopkinson, C. Richter, M. Schedler and F. Glorius, *Nature*, 2014, **510**, 485–496.
- 2 a) G. C. Fortman and S. P. Nolan, *Chem. Soc. Rev.*, 2011, 40, 5151–5169; b) R. D. J. Froese, C. Lombardi, M. Pompeo, R. P. Rucker and M. G. Organ, *Acc. Chem. Res.*, 2017, 50, 2244–2253.
- 3 G. C. Vougioukalakis and R. H. Grubbs, *Chem. Rev.*, 2010, 110, 1746–1787.
- 4 a) S. Kaufhold, L. Petermann, R. Staehle and S. Rau, *Coord. Chem. Rev.*, 2015, **304–305**, 73–87; b) D. Zhao, L. Candish, D. Paul and F. Glorius, *ACS Catal.*, 2016, **6**, 5978–5988; c) M. P. Wiesenfeldt, Z. Nairoukh, W. Li and F. Glorius, *Science*, 2017, **357**, 908–912.
- 5 D. J. Nelson and S. P. Nolan, *Chem. Soc. Rev.*, 2013, **42**, 6723–6753.
- 6 For selected examples: a) C-F. Fu, C-C. Lee, Y-H. Liu, S-M. Peng, S. Warsink, C. J. Elsevier, J-T. Chen and S-T. Liu, *Inorg. Chem.*, 2010, **49**, 3011–3018; b) A. C. Hillier, W. J. Sommer, B. S. Yong, J. L. Petersen, L. Cavallo and S. P. Nolan, *Organometallics*, 2003, **22**, 4322–4326; c) M. S. Viciu, O. Navarro, R. F. Germaneau, R. A. Kelly III, W. Sommer, N. Marion, E. D. Stevens, L. Cavallo and S. P. Nolan, *Organometallics*, 2004, **23**, 1629–1635; d) U. L. Dharmasena, H. M. Foucault, E. N. dos Santos, D. E. Fogg and S. P. Nolan, *Organometallics*, 2005, **24**, 1056–1058; e) J. A. M. Lummiss, C. S. Higman, D. L. Fyson, R. McDonald and D. E. Fogg, *Chem. Sci.*, 2015, **6**, 6739–6746.
- 7 a) C. M. Crudden and D. P. Allen, *Coord. Chem. Rev.*, 2004, 248, 2247–2273; b) B. R. M. Lake, M. R. Chapman and C. E. Willans, N-Heterocyclic carbenes; partakers not just

spectators, in *Organometallic Chemistry, Vol. 40*, eds.: I. Fairlamb and J. Lynam, The Royal Society of Chemistry, Cambridge, 2016; pp. 107-139.

- 8 a) Z. Mo and L. Deng, *Synlett*, 2014, 25, 1045–1049; b) H. V. Huynh and Q. Teng, *Chem. Commun.*, 2013, 49, 4244–4246; c) D. Paul, B. Beiring, M. Plois, N. Ortega, S. Kock, D. Schlüns, J. Neugebauer, R. Wolf and F. Glorius, *Organometallics* 2016, 35, 3641–3646.
- 9 a) A. J. Arduengo III, F. Davidson, H. V. R. Dias, J. R. Goerlich, D. Khasnis, W. J. Marshall and T. K. Prakasha, J. Am. Chem. Soc., 1997, 119, 12742–12749; b) H. Cui, Y. Shao, X. Li, L. Kong and C. Cui, Organometallics, 2009, 28, 5191–5195; c) J. I. Bates, P. Kennepohl and D. P. Gates, Angew. Chem., Int. Ed., 2009, 48, 9844–9847; d) D. Mendoza-Espinosa, B. Donnadieu and G. Bertrand, J. Am. Chem. Soc., 2010, 132, 7264–7265; e) M. K. Denk and J. M. Rodezno, J. Organomet. Chem., 2001, 617–618, 737–740.
- 10 J. B. Waters and J. M. Goicoechea, *Coord. Chem. Rev.*, 2015, 293–294, 80–94.
- 11 W. A. Herrmann, P. W. Roesky, M. Elison, G. Artus and K. Öfele, Organometallics, 1995, 14, 1085–1086.
- 12 A. A. Danopoulos, D. Pugh and J. A. Wright, *Angew. Chem., Int. Ed.*, 2008, **47**, 9765–9767.
- 13 V. M. Ho, L. A. Watson, J. C. Huffman and K. G. Caulton, *New J. Chem.*, 2003, **27**, 1446–1450.
- 14 P. L. Arnold, F. G. N. Cloke, T. Geldbach and P. B. Hitchcock, Organometallics, 1999, 18, 3228–3233.
- 15 M. K. Denk, J. M. Rodezno, S. Gupta and A. J. Lough, J. Organomet. Chem., 2001, 617–618, 242–253.
- S. Gründemann, A. Kovacevic, M. Albrecht, J. W. Faller and R. H. Crabtree, *J. Am. Chem. Soc.*, 2002, **124**, 10473–10481.
- 17 P. Sánchez, M. Hernández-Juárez, E. Álvarez, M. Paneque, N. Rendón and A. Suárez, *Dalton Trans.*, 2016, 45, 16997–17009.
- 18 a) C. Gunanathan and D. Milstein, Acc. Chem. Res., 2011, 44, 588–602; b) R. Khusnutdinova and D. Milstein, Angew. Chem., Int. Ed., 2015, 54, 12236–12273.
- 19 a) M. Hernández-Juárez, M. Vaquero, E. Álvarez, V. Salazar and A. Suárez, *Dalton Trans.*, 2013, **42**, 351–354; b) M. Hernández-Juárez, J. López-Serrano, P. Lara, J. P. Morales-Cerón, M. Vaquero, E. Álvarez, V. Salazar and A. Suárez, *Chem. Eur. J.*, 2015, **21**, 7540–7555; c) G. A. Filonenko, E. Cosimi, L. Lefort, M. P. Conley, C. Copéret, M. Lutz, E. J. M. Hensen and E. A. Pidko, *ACS Catal.*, 2014, **4**, 2667–2671; d) R. E. Andrew and A. B. Chaplin, *Inorg. Chem.*, 2015, **54**, 312–322.
- 20 a) M. Gargir, Y. Ben-David, G. Leitus, Y. Diskin-Posner, L. J. W. Shimon and D. Milstein, *Organometallics*, 2012, **31**, 6207-6214; b) K. T. Tseng, J. W. Kampf and N. K. Szymczak, *ACS Catal.*, 2015, **5**, 5468-5485.
- 21 D. Tapu, D. A. Dixon and C. Roe, *Chem. Rev.*, 2009, **109**, 3385-3407.
- 22 Calculations carried out with the Gaussian09 software. Gaussian 09, Revisions E.01 and B.01, Gaussian, Inc., Wallingford CT, 2016. See the ESI for the full reference and additional computational results.
- 23 a) H. Li and M. B. Hall, ACS Catal., 2015, 5, 1895–1913; b) G.
 A. Filonenko, D. Smykowski, B. M. Szyja, G. Li, J. Szczygieł,
 E. J. M. Hensen and E. A. Pidko, ACS Catal., 2015, 5, 1145–1154.

ChemComm Accepted Manuscript