A Case Study in (Mem)Brane Computation: Generating $\{n^2 \mid n \ge 1\}$

Nadia Busi¹, Miguel A. Gutiérrez-Naranjo²

 ¹ Dipartimento di Scienze dell'Informazione - Università di Bologna Mura Anteo Zamboni 7, I-40127 Bologna, Italy busi@cs.unibo.it
 ² Dpto. de Ciencias de la Computación e Inteligencia Artificial Universidad de Sevilla Avda. Reina Mercedes s/n, 41012, Sevilla, Spain magutier@us.es

Summary. The aim of this paper is to start an investigation and a comparison of the expressiveness of the two most relevant formalisms inspired by membranes interactions, namely, P systems and Brane Calculi. We compare the two formalisms w.r.t. their ability to act as language generators. In particular, we show different ways of generating the set $\mathcal{L} = \{n^2 \mid n \geq 1\}$ in P systems and in Brane Calculi.

1 Introduction

Natural Computing studies new computational paradigms inspired from various well known natural phenomena in physics, chemistry and biology. It abstracts the way in which nature computes, conceiving new computing models. There are several fields in Natural Computing that are now well established. Among them, we mention *Genetic algorithms* introduced by J. Holland [6] that is inspired by natural evolution and selection in order to find a good solution in a large set of feasible candidate solutions, *Neural Networks* introduced by W.S. McCulloch and W. Pitts [7] which is based on the interconnections of neurons in the brain, and *DNA-based* molecular computing, that was born when L. Adleman [1] published a solution to an instance of the Hamiltonian path problem by manipulating DNA stands in a lab.

This paper is devoted to a new field in Natural Computing. Starting from the structure and functioning of cells as living organisms able to process and generate information, two different branches of Natural Computing were recently initiated: *Membrane Computing* and *Brane Calculi*.

Membrane Computing was introduced by Gh. Păun in [8]; a comprehensive presentation³ can be found at [9]. The devices of this model are called P systems.

 $^{^{3}}$ A layman-oriented introduction can be found in [10] and further bibliography at [13].

Roughly speaking, a P system consists of a membrane structure, in the compartments of which one places multisets of objects which evolve according to given rules in a synchronous non-deterministic maximally parallel manner.

Brane Calculi were introduced by L. Cardelli in [3] on the assumption that in living cells membranes are not merely containers, they are highly dynamic and participate actively in the cell life. In this way, computation happens on the membrane, not inside of it.

The fist attempt of bridging the two research areas was made in [5] by the fathers of the two disciplines, L. Cardelli and Gh. Păun. As they point out, Membrane Computing and Brane Calculi have different objectives and develop in different directions. While Membrane Computing tries to abstract computing models, in the Turing sense, from the structure and the functioning of the cell (...), Brane Calculi pay more attention to the fidelity to the biological reality (...).

In that paper [5], four basic operations from Brane Calculi *pino*, *exo*, *mate* and *drip* are expressed in terms on the Membrane Computing formalism and the Turing completeness of systems which use the *mate*, *drip* operations is shown. The Turing universality of Brane Calculi (in fact, by using only *phago* and *exo* operations) was proved in [2].

In some sense, in this paper we cross the bridge in the other way. Instead of expressing Brane Calculi operations in terms of the Membrane Computing formalism, we take a problem from computability, the generation of a set of numbers, and show how can be done both in Membrane Computing and in Brane Calculi.

The paper is organized as follows: first the case study, i.e., the set $\mathcal{L} = \{n^2 \mid n \geq 1\}$ and some considerations with respect to the codifications are fixed in the next section. In Section 3, two different Membrane Computing devices that generate \mathcal{L} are shown. Inspired on the second Membrane Computing design, two Brane Calculi devices that generate \mathcal{L} are presented in Section 4. Finally, some conclusions and ideas for future research are presented in the last section.

2 The Case Study

Computational devices can be designed in order to perform different tasks. Among such tasks, they can be designed to solve decision problems (I_X, θ_X) where I_X is a language over a finite alphabet (whose elements are called *instances*) and θ_X is a total boolean function over I_X . In a more general case, the function is not boolean and the problem consists on the computation of a function f from I_X onto a general set S.

Another type of tasks is the generation of various sets (of numbers, vectors, strings, etc.). Due to the non determinism, several different computations are obtained and some piece of information is considered as the *output*. If this output is composed by some information units, we can talk about the language generated by the computation device.

In order to fix ideas, let us consider the case study used in this paper. We will consider the set $\{n^2 | n \ge 1\}$. For its generation, we will design appropriate

devices in the computational models *Membrane Computing* and *Brane Calculi*. Such devices are non-deterministic and several computations can be performed from the starting point. In each device, a piece of information will be considered the *output* of the system. In the case of Membrane Computing, the *output* is codified as the number of objects inside a fixed membrane in a halting configuration. In the Brane Calculi device, the *output* is codified as the number of membranes of a specific kind that are present in the system in a halting computation. The set of all possible outputs of the device is exactly $\mathcal{L} = \{n^2 | n \ge 1\}$. In this way, \mathcal{L} is the set generated by the device.

3 Membrane Computing

In Membrane Computing, many different types of rules and different semantics have been presented. The choice of these rules and semantics lead us to different models of P systems. In this section we present two P systems constructed in two different models that generate the set $\{n^2 \mid n \geq 1\}$.

In these examples several types of rules are used (O is the alphabet of *objects*, H is a finite set of *labels* and λ is the empty string):

- Object evolution rules $[a \to v]_h$ where $h \in H$, $a \in O$, and v is a string over O describing a multiset of objects. They are associated with membranes and depending only on the label of the membrane. It means that an object a evolves to the multiset v inside the membrane with label h.
- Cooperation rules: $[v \to w]_h$ where $h \in H$ and v, w are string over O describing a multisets of objects. This rule is similar to the previous one, but in this type, rules are triggered by a multiset of objects whereas in the *object evolution rules* only one object is necessary for triggering it.
- Dissolution rules: [a]_h → b where h ∈ H, a ∈ O, b ∈ O∪{λ}. The object a inside the membrane labeled with e produces the dissolution of the membrane and it is transformed into the object b. This object b together with the remaining objects in the membrane h are placed inside the surrounding membrane.
- Send-in communication rules: $a[]_h \to [b]_h$ where $h \in H$, $a, b \in O$. An object a out of the membrane labeled with h is sent into the membrane transformed into b.
- Send-out communication rules: $[a]_h \to []_h b$ where $h \in H$, $a, b \in O$. It is the dual case of the previous one. An object a inside the membrane labeled with h is sent out of the membrane transformed into b.

Rules are applied according to the following principles:

• Rules are used as usual in the framework of Membrane Computing, that is, in a maximally parallel way. In one step, each object in a membrane can only be used for one rule (non-deterministically chosen when there are several possibilities), but any object which can evolve by a rule of any form must do it (with the restrictions indicated below).

- 84 N. Busi, M.A. Gutiérrez Naranjo
- If a membrane is dissolved, its content (multiset and internal membranes) becomes part of the immediately external one. The skin membrane is never dissolved.
- All the elements which are not involved in any of the operations to be applied remain unchanged.
- Several rules can be applied to different objects in the same membrane simultaneously. The exception are the division rules since a membrane can be dissolved only once.

In order to generate a set, an output membrane is fixed and the number of objects in it is counted when the system halts. The number of objects can vary from one computation to other due the non determinism of the system. In the next examples, the set of numbers obtained in the output membrane, i.e., the generated set is $\{n^2 \mid n \geq 1\}$.

3.1 Cooperation and Priorities

The first P system that we show is taken from [9] (p. 75) and it uses two of the most powerful features in P systems. The first one is the use of rules with *cooperation* between objects as described above. This type of rules are not triggered by the occurrence of only one object, but two or more objects are necessary in order to trigger the rule. The second feature is the priority among rules. In the general framework of Membrane Computing, if two rules can be applied, one of them is chosen in a non-deterministic way. If a priority between rules is added, we decrease the non-determinism, since we have a precedence between them.

With the notation fixed above, the P system is $\Pi = (O, H, \mu, w_1, w_2, w_3, 1, R)$ where $O = \{a, b, d, e, f\}$ is the set of objects, $H = \{1, 2, 3\}$ is the set of labels, $\mu = [[[]_3]_2]_1$ is the membrane structure, $w_1 = \emptyset$, $w_2 = \emptyset$, $w_3 = af$ are the multisets placed in the membranes at the starting point, 1 is the label of the *output membrane* and R is the set of rules:

Rule 1:
$$[a \rightarrow ab]_3$$
Rule 5: $[b \rightarrow d]_2$ Rule 2: $[a]_3 \rightarrow b$ Rule 6: $[d \rightarrow de]_2$ Rule 3: $[f \rightarrow ff]_3$ Rule 7: $[ff \rightarrow f]_2$ Rule 4: $[d]_1 \rightarrow d[]_1$ Rule 8: $[f]_2 \rightarrow \lambda$

with the priority

(**Rule 7:**
$$[ff \rightarrow f]_2$$
) > (**Rule 8:** $[f]_2 \rightarrow \lambda$)

Rules 1, 3, 5 and 6 are *object evolution rules*. Rule 7 is a cooperation rule: we need *two* objects f in order to trigger the rule. Rules 2 and 8 are *dissolution rules*. Finally, rule 4 is a *send-out communication rule*.

The computation is performed as follows. In the initial configuration we only have objects af in the membrane labeled with 3.

$$C_0 = [[[af]_3]_2]_1$$

Due to rule **3**, the object f deterministically evolves to ff. For the object a we have two possibilities: By application of rule **1**, the object a evolves to ab or by applying rule **2**, membrane 3 dissolves. If we iterate the use of rules **1** and **3**, after n steps, $n \ge 0$, we get n occurrences of b, one copy of a and 2^n occurrences of f in membrane 3.

$$C_{1} = [[[abf^{2}]_{3}]_{2}]_{1}$$

$$C_{2} = [[[ab^{2}f^{4}]_{3}]_{2}]_{1}$$
...
$$C_{n} = [[[ab^{n}f^{2^{n}}]_{3}]_{2}]_{1}$$

If then rule **2** is chosen, the membrane labeled with 3 is dissolved *after* the evolution of f. With the dissolution, the 2^{n+1} copies of object f and the n + 1 copies of b become occurrences of objects of membrane 2.

$$C_{n+1} = [[b^{n+1}f^{2^{n+1}}]_2]_1$$

In one step, the n + 1 copies of b are transformed into n + 1 copies of d by rule 5, while the number of occurrences of f is halved.

$$C_{n+2} = [[d^{n+1}f^{2^n}]_2]_1$$

In the next step each occurrence of d introduces one occurrence of e and the number of occurrences of f is halved again.

$$C_{n+3} = \left[\left[d^{n+1}e^{n+1}f^{2^{n-1}} \right]_2 \right]_1$$

After n applications of rule 7, $[ff \rightarrow f]_2$, only one copy of object f is present in membrane labelled with 2. In the meantime, rule **6** is applied n + 1 times in each step.

$$C_{n+4} = \left[\left[d^{n+1}e^{2(n+1)}f^{2^{n-2}} \right]_2 \right]_1$$

$$C_{n+5} = \left[\left[d^{n+1}e^{3(n+1)}f^{2^{n-3}} \right]_2 \right]_1$$

Following the priority relation, rule 7 $[ff \rightarrow f]_2$ is used as much as possible; when only one object f remains, rule 8 is used.

$$C_{2n+2} = [[d^{n+1}e^{n(n+1)}f]_2]_1$$

$$C_{2n+3} = [d^{n+1}e^{(n+1)^2}]_1$$

With the dissolution of membrane 2, all the objects d become objects of membrane 1. In the next step, rule **4** is applied n + 1 times and all copies of d are sent out to the environment.

$$C_{2n+4} = \left[e^{(n+1)^2} \right]_1 d^{n+1}$$

No further step is possible and the computation stops. In the membrane labeled with 1 we have (n + 1)(n + 1) copies of object *e* for some $n \ge 0$, hence the set generated is $\{n^2 | n \ge 1\}$.

3.2 A simplified solution

Now we present a *new* solution to the same problem. We do not use cooperation or priorities. Only send-in communication, dissolution and object evolution rules are applied. The design is based on the well-known property of natural numbers

$$\sum_{k=0}^{n} (2k+1) = (n+1)^2 \text{ for all } n \ge 0$$

The P system is the following: $\Pi = (O, H, \mu, w_e, w_r, w_s, r, R)$ with the set of objects $O = \{a, b, c, z\}$, the set of labels $H = \{e, r, s\}$, the membrane structure $\mu = [[]_e []_r]_s$. The initial multisets are $w_e = a^2 bz$, $w_r = \emptyset$ and $w_s = \emptyset$, i.e., the membranes s and r are empty and there exist two copies of a and one copy of b and z in the membrane e. The *output membrane* is labeled with r and the set of rules R is the following:

Rule 1:
$$[a \rightarrow ab]_e$$
 Rule 5: $[a \rightarrow \lambda]_s$
Rule 2: $[b \rightarrow bc]_e$ **Rule 6:** $[b \rightarrow \lambda]_s$
Rule 3: $[z \rightarrow z]_e$ **Rule 7:** $c[]_r \rightarrow [c]_r$
Rule 4: $[z]_e \rightarrow \lambda$

Note that the only non-determinism in this example is produced by the object z. This object can trigger two rules. The first one is $[z \to z]_e$ which represents that the object z inside the membrane e does not change. The second one is $[z]_e \to \lambda$ which means that the object z dissolves the membrane e. The collateral effect of the application of this rule is that the remaining objects in e are sent to s.

The initial configuration is $C_0 = [[a^2bz]_e[]_r]_s$. In the first step the two objects a evolve according to the rule $\mathbf{1}, [a \to ab]_e$, and the object b evolves following the rule $\mathbf{2}, [b \to bc]_e$. These evolutions are deterministic. For the object z we have two options, rules $\mathbf{3}$ and $\mathbf{4}$. Let us suppose that z remains unchanged following rule $\mathbf{3}, [z \to z]_e$. We obtain the configuration $C_1 = [[a^2b^3cz]_e[]_r]_s$. Let us suppose that in the next steps the object z does not dissolve the membrane e. We obtain $C_2 = [[a^2b^5c^4z]_e[]_r]_s, C_3 = [[a^2b^7c^9z]_e[]_r]_s, \ldots$ and in general, if the element z does not dissolves the membrane e, in the n-th $(n \ge 1)$ step we reach the configuration

$$C_n = [[a^2b^{2n+1}c^{n^2}z]_e[]_r]_s$$

Let us now suppose that in the *n*-th step the object z dissolves the membrane e by using rule 4. Since the dissolution is considered *after* the evolution of objects a and b, we reach the configuration

$$C_{n+1} = [a^2 b^{2(n+1)+1} c^{(n+1)^2} z[]_r]_s \quad n \ge 0$$

One of the effects of the dissolution is that the objects a, b and c are now in the membrane s. On one hand the rules $[a \to \lambda]_s$ and $[b \to \lambda]_s$ are triggered in

the next step, so objects a and b disappear. On the other hand, objects c are in the region surrounding the membrane r, so the communication rule $c[]_r \to [c]_r$ are applied and all the elements c go into membrane r. In this way, the next configuration is $C_{n+2} = [[c^{(n+1)^2}]_r]_s$ with $n \ge 0$. No more rules can be applied, so this is a halting configuration and we have

No more rules can be applied, so this is a halting configuration and we have computed the number n^2 with $n \ge 1$ (encoded by the elements c) in the output membrane.

4 Brane Calculi

In this section we tackle the problem of generating the set $\{n^2 \mid n \ge 1\}$ in Brane Calculi.

Brane Calculi [3] are a family of process calculi proposed for modeling the behavior of biological membranes. In a process algebraic setting, Brane Calculi represent an evolution of BioAmbients [11], a variant of Mobile Ambients [4] based on a set of biologically inspired primitives of interaction. The main novelty of Brane calculi consists in the fact that the active entities reside on membranes, and not inside membranes.

In this paper we are interested in the membrane operations of two basic instances of Brane calculi proposed in [3]: the Phago/Exo/Pino (PEP) and the Mate/Bud/Drip (MBD) calculi.

The interaction primitives of PEP are inspired by *endocytosis* (the process of incorporating external material into a cell by engulfing it with the cell membrane) and *exocytosis* (the reverse process). A relevant feature of such primitives is *bitonality*, a property ensuring that there will never be a mixing of what is inside a membrane with what is outside, although external entities can be brought inside if safely wrapped by another membrane. As endocytosis can engulf an arbitrary number of membranes, it turns out to be a rather uncontrollable process. Hence, it is replaced by two simpler operations: *phagocytosis*, that is engulfing of just one external membrane, and *pinocytosis*, that is engulfing zero external membranes.

The primitives of MBD are inspired by membrane fusion (mate) and fission (mito). Because membrane fission is an uncontrollable process that can split a membrane at an arbitrary place, it is replaced by two simpler operations: *budding*, that is splitting off one internal membrane, and *dripping*, that consists in splitting off zero internal membranes. An encoding of the MBD primitives in PEP is provided in [3].

A notable difference between Brane Calculi and P systems is concerned with the semantics of the two formalism: whereas Brane Calculi are usually equipped with an interleaving, sequential semantics (each computational step consists of the execution of a single instruction), the usual semantics in membrane computing is based on maximal parallelism (a computational step is composed of a maximal set of independent interactions).

4.1 Basic Brane Calculi: syntax and semantics

In this section we recall the syntax and the semantics of Brane Calculi [3]. A system consists of nested membranes, and a process is associated to each membrane.

Definition 1. The set of systems is defined by the following grammar:

$$P, Q ::= \diamond \mid P \circ Q \mid !P \mid \sigma(P)$$

The set of brane processes is defined by the following grammar:

 σ, τ ::= $0 \mid \sigma \mid \tau \mid !\sigma \mid a.\sigma$

Variables a, b range over actions, that will be detailed later.

The term \diamond represents the empty system; the parallel composition operator on systems is \diamond . The replication operator ! denotes the parallel composition of an unbounded number of instances of a system. The term $\sigma(P)$ denotes the brane that performs process σ and contains system P.

The term 0 denotes the empty process, whereas | is the parallel composition of processes; with $|\sigma|$ we denote the parallel composition of an unbounded number of instances of process σ . Term $a.\sigma$ is a guarded process: after performing the action a, the process behaves as σ .

We adopt the following abbreviations: with a we denote a.0, with (P) we denote 0(P), and with $\sigma()$ we denote $\sigma(\diamond)$.

The structural congruence relation on systems and processes is defined as follows: $\!\!\!^4$

Definition 2. The structural congruence \equiv is the least congruence relation satisfying the following axioms:

$P \circ Q \equiv Q \circ P$ $P \circ (Q \circ R) \equiv (P \circ Q) \circ R$ $P \circ \phi \equiv P$	$\sigma \mid \tau \equiv \tau \mid \sigma$ $\sigma \mid (\tau \mid \rho) \equiv (\sigma \mid \tau) \mid \rho$ $\sigma \mid 0 \equiv \sigma$
$\begin{split} &!\diamond \equiv \diamond \\ &!(P \circ Q) \equiv !P \circ !Q \\ &!!P \equiv !P \\ &P \circ !P \equiv !P \end{split}$	$ \begin{array}{l} !0 \equiv 0 \\ !(\sigma \mid \tau) \equiv !\sigma \mid !\tau \\ !!\sigma \equiv !\sigma \\ \sigma \mid !\sigma \equiv !\sigma \end{array} $
$0(\diamond) \equiv \diamond$	

Definition 3. The basic reaction rules are the following:

⁴ With abuse of notation we use \equiv to denote both structural congruence on systems and structural congruence on processes.

A Case Study in (Mem)Brane Computation: Generating $\{n^2 \mid n \ge 1\}$ 89

Rules (par) and (brane) are the contextual rules that respectively permit to a system to execute also if it is in parallel with another process or if it is inside a membrane, respectively. Rule (strucong) ensures that two structurally congruent systems have the same reactions.

With \rightarrow^* we denote the reflexive and transitive closure of a relation \rightarrow .

We say that a system P is deterministic iff for all P', P'': if $P \to P'$ and $P \to P''$ then $P' \equiv P''$. We say that P has a halting computation (or a deadlock) if there exists Q such that $P \to {}^*Q$ and $Q \not\to$.

The system P' is a *derivative* of the system P if $P \to P'$; the set of *derivatives* of a system P is denoted by Deriv(P).

The Phago/Exo/Pino Calculus (PEP)

The PEP calculus is inspired by endocytosis/exocytosis. Endocytosis is the process of incorporating external material into a cell by "engulfing" it with the cell membrane, while exocytosis is the reverse process. As endocytosis can engulf an arbitrary amount of material, giving rise to an uncontrollable process, in [3] two more basic operations are used: *phagocytosis*, engulfing just one external membrane, and *pinocytosis*, engulfing zero external membranes.

Definition 4. Let Name be a denumerable set of ambient names, ranged over by n, m, \ldots The set of actions of PEP is defined by the following grammar:

$$a ::= \Im_n \mid \mathfrak{I}_n^{\perp}(\sigma) \mid \mathfrak{I}_n \mid \mathfrak{I}_n^{\perp} \mid \textcircled{\odot}(\sigma)$$

Action \mathfrak{D}_n denotes phagocytosis; the co-action \mathfrak{D}_n^{\perp} is meant to synchronize with \mathfrak{D}_n ; names *n* are used to pair-up related actions and co-actions. The co-phago action is equipped with a process σ , this process will be associated to the new membrane that engulfs the external membrane. Action \mathfrak{D}_n denotes exocytosis, and synchronizes with the co-action \mathfrak{D}_n^{\perp} . Exocytosis causes an irreversible mixing of membranes. Action \mathfrak{O} denotes pinocytosis. The pino action is equipped with a process σ : this process will be associated to the new membrane, that is created inside the brane performing the pino action.

Definition 5. The reaction relation for PEP is the least relation containing the following axioms, and satisfying the rules in Definition 3:

- $(\texttt{phago}) \qquad \qquad \Im_n.\sigma | \sigma_0(\!\!|\, P \!\!|) \circ \ \mathfrak{I}_n^{\scriptscriptstyle \perp}(\rho).\tau | \tau_0(\!\!|\, Q \!\!|) \to \tau | \tau_0(\!\!|\, \rho(\!\!|\, \sigma | \sigma_0(\!\!|\, P \!\!|) \!\!|) \circ Q \!\!|)$
- $(\mathsf{exo}) \qquad \qquad \Im_n^{\perp} \cdot \tau | \tau_0 (\!\! (\mathfrak{I}_n \cdot \sigma | \sigma_0 (\!\! (P) \!\!) \circ Q \!\!)) \to P \circ \sigma | \sigma_0 | \tau | \tau_0 (\!\! (Q) \!\!)$
- $(\texttt{pino}) \hspace{1cm} \bigcirc (\rho).\sigma | \sigma_0(\!\!\!| \, P \!\!\!|) \to \sigma | \sigma_0(\!\!\!| \, \rho(\!\!\!| \,) \circ P \!\!\!|)$

The Mate/Bud/Drip Calculus (MBD)

The MBD calculus is inspired by membrane fusion and splitting. To make membrane splitting more controllable, in [3] two more basic operations are used: *budding*, consisting in splitting off one internal membrane, and *dripping*, consisting in splitting off zero internal membranes. Membrane fusion, or merging, is called *mating*.

Definition 6. The set of actions of MBD is defined by the following grammar:

 $a ::= mate_n \mid mate_n^{\perp} \mid bud_n \mid bud_n^{\perp}(\sigma) \mid drip(\sigma)$

Actions $mate_n$ and $mate_n^{\perp}$ will synchronize to obtain membrane fusion. Action bud_n permits to split one internal membrane, and synchronizes with the co-action bud_n^{\perp} . Action drip permits to split off zero internal membranes. Actions bud^{\perp} and drip are equipped with a process σ , that will be associated to the new membrane created by the brane performing the action.

Definition 7. The reaction relation for MBD is the least relation containing the following axioms, and satisfying the rules in Definition 3:

- $(\texttt{mate}) \qquad mate_n.\sigma|\sigma_0(P) \circ mate_n^{\perp}.\tau|\tau_0(Q) \to \sigma|\sigma_0|\tau|\tau_0(P \circ Q)$
- $(\mathsf{bud}) \qquad \qquad bud_n^{\perp}(\rho).\tau|\tau_0(\!\!\!\!|\, bud_n.\sigma|\sigma_0(\!\!|\, P|\!\!) \circ Q|\!\!\!) \to \rho(\!\!|\, \sigma|\sigma_0(\!\!|\, P|\!\!)) \circ \tau|\tau_0(\!\!|\, Q|\!\!)$

$$(drip) \qquad drip(\rho).\sigma|\sigma_0(P) \to \rho(P) \circ \sigma|\sigma_0(P)$$

In [3] it is shown that the operations of mating, budding and dripping can be encoded in PEP.

For the sake of simplicity, in the present paper we consider a basic calculus containing the membrane interaction primitives of both the PEP and the MBD calculi. As the primitives of MBD can be encoded in PEP, we conjecture that the system described in the following part of the paper can be encoded in an equivalent system that makes use of the PEP primitives only.

4.2 Computing $\{n^2 \mid n \ge 1\}$ in Brane Calculi

Now we show how to model our case study in Brane Calculi. Our solution is inspired by the simplified solution in Subsection 3.2. When moving from P systems to Brane Calculi, two main problems arise.

The first problem is concerned with the fact that in Basic Brane Calculi there are no objects/proteins floating inside the membranes. Hence, we need an alternative representation of the output of our system. In the solution based on P systems presented in Subsection 3.2, the natural number n is represented as n occurrences of object c inside membrane r. Here the idea is to represent the output as a family of branes with a particular process C on them, such that process C can be distinguished by other processes residing on other auxiliary membranes.

A second, major problem is concerned with the interleaving semantics of Brane Calculi. We note that the maximal parallelism semantics of P systems is a very powerful synchronization mechanism. This ensures that – at each computational step – for each occurrence of object b a new object c is created and for each occurrence of object a a new object b is created. If we simply encode each object a (resp. b, c) with a brane $A([\])$ (resp. $B([\]), C([\])$, thus obtaining a flat multiset of branes, then for mimicking a computational step of the corresponding P system we need to perform a synchronization among an unbounded number of branes, and this seems to be a very difficult task in Brane Calculi. On the other hand, it is quite easy to synchronize an a priori fixed number of branes. To solve this problem, we decided to move from the flat structure of branes proposed above (and consisting in a multiset of branes $A([\]), B([\]), and C([\])$ contained in the same surrounding brane) to a hierarchical structure.

We start presenting a simplified version of the solution, where the output of the system is represented by the number of occurrences of C appearing in the whole structure of the system, and not inside a specific brane. Then, we present a more elegant solution where the output of the system is represented by the number of occurrences of C contained in a specific brane.

Solution with output scattered in the whole system

The initial system consists of an external brane, containing two instances of branes representing an encoding of object a and one brane representing an encoding of object b, as depicted in Figure 1 (the need for the auxiliary branes decorated with processes X, Ta and Tb will be clarified in the following).

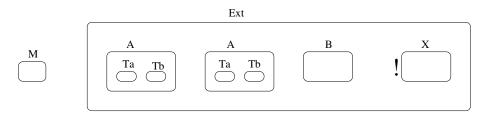


Fig. 1. The initial brane system (with $M = mate_n^{\perp}$).

We mimic a single maximal parallelism computational step of the P system in Subsection 3.2 by the following sequence of steps: each brane encoding object b creates – by dripping – a new brane representing an encoding of c; each brane encoding object a is surrounded by a newly created brane representing a and containing a new instance of a brane representing b.

An evolution of the representation of an object a as a nested family of branes is reported in Figure 2.

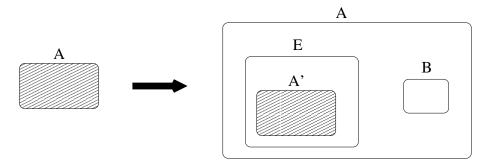


Fig. 2. The evolution of the system encoding object a.

The representations of objects a and b are arranged in a hierarchical structure: there exists a brane with process A (and representing object a) surrounding both a brane with process B (representing object b) and another brane with process A'(surrounded by another brane with process E – such a brane is created during the phagocytosis to preserve bitonality and cannot be avoided). The brane with object A' contains a brane decorated with B and another brane E containing a brane A', and so on. The most internal instance of brane decorated with A' contains the two terminal branes Ta and Tb.

A maximal parallelism computational step of the P system in Subsection 3.2 is mimicked in the following way: the external brane – with process Ext – sends one (asynchronous) signal to each of its children. The child brane with process B reacts to the signal by spawning a new child brane with process C, and sends a signal to the external brane to communicate that it has finished its task. Each child brane with process A reacts in the following way:

- first of all, the A brane sends two signals to its children decorated with B and E that will be used to wake up the instances of branes decorated with B inside the hierarchical structure (each of such B branes will spawn a new C brane);
- then it waits for two signals from its children, to acknowledge the end of the creation of new copies of C by the B branes in the hierarchical structure;
- now, a new brane is created, and the A brane enters this new brane by phagocytosis and spawns a new brane with process B;
- finally, the A brane sends a signal to the external brane to acknowledge the end ot its task, and evolves to a brane with process A'.

Before presenting the definition of the system, we show how to obtain asynchronous communication between a father and a child brane. If the father brane wants to send a signal to one of its children, it produces by pinocytosis a bubble with process $mate_x^{\perp}$; the child accepts this signal by performing an action $mate_x$. On the other hand, if a child wants to send a signal to its father, it produces by dripping a bubble with process \mathfrak{D}_x ; the father receives this signal by performing an action \mathfrak{D}_x^{\perp} .

93

Formally, the system is defined as follows:

$$\begin{array}{c|c} mate_n^{\perp}(\ \) \circ Ext(\ A(\ Ta(\ \) \ \circ \ Tb(\ \) \) \circ \\ A(\ Ta(\ \) \ \circ \ Tb(\ \) \) \circ \\ B(\ \) \circ \\ B(\ \) \circ \\ !(X(\ \)) \) \end{array}$$

So, we have a big brane containing two copies of A and one copy of B, plus the brane $mate_n^{\perp}(\)$. Brane $mate_n^{\perp}(\)$ is a trigger that fuses with the big brane: if the fusion is performed by the first $mate_n$ action of Ext, then some new copies of C are produced; otherwise, the system ends. As we already said before, the output of the system is represented by the number of occurrences of C appearing in the whole structure of the system, and not inside a specific brane.

The process Ext is the following:

$$\begin{split} Ext &= !mate_{n}. \bigcirc (mate_{a_{s}}^{\perp}). \oslash (mate_{a_{s}}^{\perp}). \oslash (mate_{b_{s}}^{\perp}). \Im_{a_{f}}^{\perp}. \Im_{a_{f}}^{\perp}. \\ & \Im_{b_{f}}^{\perp}. drip(mate_{n}^{\perp}) \mid \\ & mate_{n}. 0 \end{split}$$

The program Ext triggers the two copies of A and B by producing three bubbles by pinocytosis that can fuse with the two instances of A and with B. The brane B simply produces a child bubble labeled with C then signals the termination of this task to the external membrane. In this simplified version of the solution, Cmay be any process that can be distinguished from the others.

The evolution of brane A is depicted in Figure 2; here we give a more detailed description of the behavior of such a kind of brane.

First of all, the brane A sends a signal to its children: at the beginning, this membrane has two dummy children (represented by systems Ta and Tb) that simply send back the signal; however, during the computation the last created brane A has to send a signal to its children to permit to its descendants of kind Bto produce new copies of C. Thus, brane A sends a signal with label a_s to its child with process E and a signal with label b_s to its child with process B to trigger the starting of the execution of a computational step by the two children. Then, the brane A waits for two signals: a signal with label a_f from its child E (meaning that all the B descendants have spawn a new copy of C) and a signal with label b_f from its child B (meaning that B has spawn a new copy of C). After the brane A has received these two signals from its children, brane A creates a new sibling bubble decorated with D, then A enters the D bubble (note that phagocytosis creates a new brane surrounding A inside D; this causes the necessity to propagate signals across this brane, that has process E). After A enters D, D creates a child with process B by pinocytosis, and then signals that it has finished its task to its father, and then, by fusing with a copy of an X brane, it becomes a brane with program A.

The definitions of the remaining systems and processes are as follows:

$$\begin{array}{ll} A &= mate_{a_s}. \bigcirc (mate_{a_s}^{\perp}). \oslash (mate_{b_s}^{\perp}). \Im_{a_f}^{\perp}. \Im_{b_f}^{\perp}.drip(D). \Im_d.A' \\ A' &= !mate_{a_s}. \oslash (mate_{a_s}^{\perp}). \oslash (mate_{b_s}^{\perp}). \Im_{a_f}^{\perp}. \Im_{b_f}^{\perp}.drip(\Im_{a_f}) \\ D &= \Im_d^{\perp}(E). \odot (B).drip(\Im_{a_f}).mate_{x}^{\perp} \\ X &= mate_x.A \\ E &= !mate_{a_s}. \oslash (mate_{a_s}^{\perp}). \Im_{a_f}^{\perp}.drip(\Im_{a_f}) \\ B &= !mate_{b_s}. \odot (C).drip(\Im_{b_f}) \\ Ta &= (!mate_{a_s}.drip(\Im_{a_f})) \\ Tb &= (!mate_{b_s}.drip(\Im_{b_f})) \end{array}$$

Solution with output contained in a specific brane

Now we show how to put the encoding of the output of the system inside a single brane, with process Res. First of all, we surround the system by two branes: the external brane is decorated with process Ext1 and the internal brane is decorated with process Ext2. The initial state of the system is reported in Figure 3.

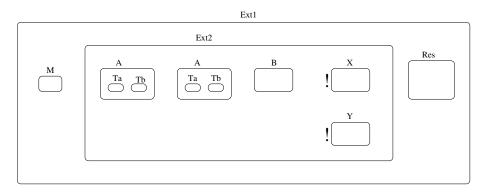


Fig. 3. The initial configuration of the system with output in the Res brane (with $M = mate_n^{\perp}$).

The system behaves as the system presented in the previous subsection as far as the generation of new copies of C is concerned. On the other hand, when we decide to terminate (by choosing the second $mate_n$ action) then, instead of blocking the system, the continuation of process Ext2 (together with system !Y([])) permits to the nested branes A,A' and B to perform an exocytosis. In this way, all the Cbranes (as well as the terminating Ta and Tb branes) are put in the region of the external brane. The Ext2 brane, as well as the E branes, disappear by performing an exocytosis with the external brane, whereas each C brane produces a child decorated with C' by pinocytosis, and then fuses with the Res brane.

When the computation stops, the result is represented by the number of C' branes contained inside the *Res* brane, and the structure of the system is depicted in Figure 4.

Formally, the system is defined as follows:

A Case Study in (Mem)Brane Computation: Generating $\{n^2 \mid n \ge 1\}$

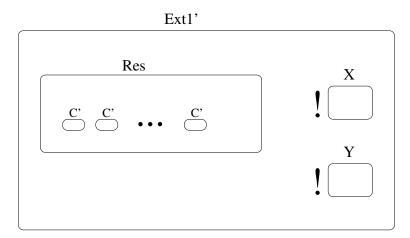


Fig. 4. The final configuration of the system with output in the Res brane.

```
Ext1(\!(mate_n^{\scriptscriptstyle \perp}(\!( ) ) \circ Ext2(\!( A(\!( Ta(\!( ) ) \circ Tb(\!( ) )) \circ Tb(\!( ) )) \circ Tb(\!( ) ) ) \circ Tb(\!( ) ) \circ Tb(\!( ) ) ) \circ Tb(\!( ) ) \circ Tb(\!( ) ) ) \circ Tb(\!( ) ) \circ Tb(\!( ) ) ) 
                                                                                                                                                                                                                                   A(Ta( ) \circ Tb( )) \circ
                                                                                                                                                                                                                                   B( ) \circ
                                                                                                                                                                                                                                 !(X( ))\circ
                                                                                                                                                                                                                                 !(Y( ))) \circ
                                                                                                                                                                     Res(
                                                                                                                                                                                                                                            D
```

The processes Ext1 and Ext2 are defined as follows:

$$\begin{split} Ext1 &= ! \mathfrak{D}_{out}^{\perp} \\ Ext2 &= !mate_n. \bigcirc (mate_{a_s}^{\perp}). \bigcirc (mate_{a_s}^{\perp}).pino(mate_{b_s}^{\perp}).\mathfrak{D}_{a_f}^{\perp}.\mathfrak{D}_{a_f}^{\perp}. \\ & \mathfrak{D}_{b_f}^{\perp}.drip(mate_n^{\perp}) \mid \\ & mate_n.\mathfrak{D}_{a_s}^{\perp}.\mathfrak{D}_{a_s}^{\perp}.\mathfrak{D}_{b_s}^{\perp}.\mathfrak{D}_{out} \end{split}$$

The definitions of the remaining systems and processes are as follows:

 $\begin{array}{ll} A &= mate_{a_s}. \textcircled{0}(mate_{a_s}^{\perp}). \textcircled{0}(mate_{b_s}^{\perp}). \eth_{a_f}^{\perp}. \mho_{b_f}^{\perp}. drip(D). \eth_d. A' \mid \eth_{a_e} \\ A' &= !mate_{a_s}. \textcircled{0}(mate_{a_s}^{\perp}). \textcircled{0}(mate_{b_s}^{\perp}). \mho_{a_f}^{\perp}. \mho_{b_f}^{\perp}. drip(\mho_{a_f}) \mid \circlearrowright_{a_e} \\ D &= \mho_d^{\perp}(E). \textcircled{0}(B). drip(\mho_{a_f}). mate_x^{\perp} \end{array}$ $X = mate_x.A$ $\begin{array}{l} X &= mate_{x}.X \\ Y &= mate_{y}. \bigcirc_{a_{e}}^{\perp}. \bigcirc_{b_{e}}^{\perp}. \bigcirc_{out}^{\perp} \\ E &= !mate_{a_{s}}. \bigcirc (mate_{a_{s}}^{\perp}). \bigcirc_{a_{f}}^{\perp}. drip(\bigcirc_{a_{f}}) \mid mate_{y}^{\perp} \end{array}$ $B = !mate_{b_s} . \bigcirc (C) . drip(\mathcal{Y}_{b_f}) \mid \mathcal{Y}_{b_e}$ $Ta = (!mate_{a_s}.drip(\mathfrak{I}_{a_f})) \mid \mathfrak{I}_{out}$ $Tb = (!mate_{b_s}.drip(\mathfrak{S}_{b_f})) \mid \mathfrak{S}_{out}$ $Res = !mate_{res}^{\scriptscriptstyle \perp}$ $C = \bigcirc (C').mate_{res}$

5 Conclusion and Future Work

In this paper we started an investigation of the differences between the two most prominent formalisms inspired by the behavior of biological membranes, namely, P systems [9] and Brane Calculi [3]. In particular, we investigate the computational power of the two formalisms w.r.t. their ability to generate sets of numbers, and we take as a case study the set $\mathcal{L} = \{n^2 \mid n \geq 1\}$.

First we recalled the P systems presented in [9] which generates \mathcal{L} , then we provided a new, simplified solution. Then we move to Brane Calculi, and we tackle the problem of presenting a solution to the case study based on the simplified solution we propose for P systems. After discussing the problems which arise when moving from P systems to Brane Calculi, we present two solutions of the problem in Brane Calculi. The most relevant problem is due to the shift from the maximal parallelism semantics of P systems to the interleaving semantics of Brane Calculi: while maximal parallelism turns out to be a very powerful synchronization tool, permitting to synchronize an unbounded number of components, it seems that this form of synchronization turns out to be problematic in Brane Calculi. We solve this problem by moving from a "flat" representation of the system to a hierarchical representation, that can be easily obtained by making use of an unbounded number of membranes.

We think that the present paper could represent a first step in the comparison of the two aforementioned formalism. As future work, we plan to investigate the possibility to compute **NP**-complete problems in polynomial time with Brane Calculi, by taking as a starting point the encouraging results on this topic obtained for P systems (see, for example, [12] and references therein).

Acknowledgment

The second author acknowledges the support by Ministerio de Educación y Ciencia of Spain, project TIC2002-04220-C03-01, cofinanced by FEDER funds.

References

- L.M. Adleman: Molecular computations of solutions to combinatorial problems. Science, 226 (1994), 1021–1024.
- 2. N. Busi, R. Gorrieri: On the computation power of brane calculi. In *Proc. Third* Workshop on Computational Methods in Systems Biology, Edinburgh, 2005.
- L. Cardelli: Brane calculi. In Computational Methods in Systems Biology 2004 (V. Danos, V. Schachter, eds.), LNBI 3082, Springer-Verlag, Berlin, 2005, 257–278.
- L. Cardelli, A.D. Gordon: Mobile ambients. *Theoretical Computer Science*, 240, 1 (2000), 177–213.
- L. Cardelli, Gh. Păun: A universality result for a (mem)brane calculus based on mate/drip operations. In *Cellular Computing (Complexity Aspects)* (M.A. Gutiérrez-Naranjo, Gh. Păun, M.J. Pérez-Jiménez, eds.) Fénix Editora, Sevilla, Spain, 2005, 75–94.

- J.H. Holland: Adaptation in Natural and Artificial Systems. Ann Arbor, MI, University of Michigan Press, 1975.
- W.S. McCulloch, W. Pitts: A logical calculus of the ideas immanent in nervous activity. Bulletin of Mathematical Biophysics, 5 (1943), 115–133.
- Gh. Păun: Computing with membranes. Journal of Computer and System Sciences, 61, 1 (2000), 108–143.
- 9. Gh. Păun: Membrane Computing An Introduction. Springer-Verlag, Berlin, 2002.
- Gh. Păun, M.J. Pérez-Jiménez: Recent computing models inspired from biology: DNA and membrane computing. *Theoria*, 18 (2003), 72–84.
- A. Regev, E. M. Panina, W. Silverman, L. Cardelli, E. Shapiro: BioAmbients An abstraction for biological compartments. *Theoretical Computer Science*, 325, 1 (2004), 141–167.
- A. Riscos-Núñez: Cellular Programming: Efficient Resolution of Numerical NPcomplete Problems. Ph.D. Thesis. University of Seville, 2004.
- 13. P systems web page: http://psystems.disco.unimib.it/